



HEADQUARTERS













OCEANSOUTH AUSTRALIA

1-3 Urban Street, Braeside, Victoria 3195, Tel: +61 3 9580 0015 Fax: +61 3 9580 7844 sales@oceansouth.com.au

OCEANSOUTH NEW ZEALAND LTD

60 Hillside Road, Wairau Valley, Auckland 0627, Tel: +64 9 5513054 Fax: +64 9 5513053 sales@oceansouth.co.nz

OCEANSOUTH USA INC

3081 W Mcnab Road Pompano Beach, Florida 33069 Tel: +1 954 575 8444 Fax: +1 954 575 8899 sales@oceansouth.us

OCEANSOUTH EUROPE GmbH

Zeppelinstraße 9 28844 Weyhe, Germany Tel: +49-(0)4404-20 900 30 sales@oceansouth.de

OCEANSOUTH JIANGSU CO. LTD.

Creative Industrial Park, Taixing, Jiangsu China

OCEANSOUTH CHINA CO. LTD.

938 Nanfeng Road, Fengcheng, Fengxian, Shanghai 201411 Tel: +86 21 5752 2291 Fax: +86 21 5752 1753 info@oceansouth.com



OCEANSOUTH AUSTRALIA (Victoria, Australia)

0

OCEANSOUTH NEW ZEALAND (Auckland, New Zealand)

0

CONTENTS

PAG	E PRODUCTS	PAC	BE PRODUCTS	PAC	GE PRODUCTS	PAG	E PRODUCTS
	BIMINI TOPS	39	Jet Ski Cover for Seadoo / Yamaha (NEW)		MARINE FURNITURE		SAILING DINGHY COVERS
06	Cruiser Bimini Tops (Stainless Steel)	40	Inflatable Boat Cover	86	Aluminium Deck Chair (NEW)	124	Covers for OPTIMIST, LASER
06	Sailboat Bimini Tops (Stainless Steel)	40	Rib Boat Cover - Style A Trailerable	86	Aluminium High Back Deck Chair (NEW)	124	Covers for 420, 470
07	3 Bow Bimini Top (Stainless Steel)	41	Rib Boat Cover - Style B & C	87	Premium Deck Chair (NEW)	125	Covers for FINN, 29ER
07	4 Bow Bimini Top (Stainless Steel)	42	Universal Trailerable/ Storage Cover	87	Large Marine Deck & Dock Chair (NEW)	125	Covers for 49ER, BIC
08	Bimini Components (Stainless Steel)	43	Boat Cover Components	88	Folding Deck Table (NEW)	126	Covers for RS AERO, RS QUEST
10	Roof Topper 2 Bow Bimini (Aluminium)	44	Fabrics		BOAT CUSHIONS	126	Covers for RS 100, RS 200
10	2 Bow Classic Bimini (Aluminium)		OUTBOARD MOTOR COVERS	90	Boat Cushions	127	Covers for TASAR, PACER
11	3 Bow Classic Bimini (Aluminium)	47	Mercury Half, Full & Vented Cover	92	Boat Cushions PVC White (NEW)	127	Covers for CADET, OK
11	4 Bow Classic Bimini (Aluminium)	49	Yamaha Half, Full & Vented Cover	93	Boat Bench Cushions	128	Covers for IMPULSE, MIRROR
12	Whitewater Bimini Combo (Aluminium)	50	Suzuki Half, Full & Vented Cover	93	Boat Bench Cushions with Pockets	128	Covers for MINNOW, ETCHELLS
12	Whitewater Bimini (Aluminium)	53	Honda Half, Full & Vented Cover	94	Boat Deck Pillows (NEW)	129	Covers for YNGLING, J70
13	Whitewater Pro Bimini Combo (Aluminium)	55	Tohatsu Half, Full & Vented Cover (NEW)		COOLER CUSHIONS	129	Covers for J24, 2.4mR
13	Whitewater Bimini (Aluminium)	57	Evinrude Half, Full & Vented Cover	96	Cooler Ice Box/ Yeti Cushions (NEW)	130	Covers for FLYING DUTCHMAN, VXONE
14	'Clamp-on' Rocket Launcher	58	Universal Half / Full Cover		FISHING GEAR	130	Covers for WETA, SABRE
15	Rocket Launcher / Boat Arch	60	Trolling Motor Covers for MINN KOTA (NEW)	98	Small / Large Bait Board	131	Covers for RS FEVA, 505
16	Bimini Top Extension Kit	61	Trolling Motor Covers for MOTOR GUIDE (NEW)	99	Extra Large Bait Board	131	Covers for EUROPE, LASER BAHIA
17	Rocket Launcher Bimini Top Extender (NEW)	62	Trolling Motor Covers for GARMIN (NEW)	100	Rectangle 90º & Oval 30º Rod Holders	132	Covers for PICO, BUG
18	Components	63	Propeller Covers	101	Quick Lift Rod Holders/ Rod Rack	134	Custom Flush Hatch Covers for Lewmar
	TOPS	64	Outboard Motor Carry Bag	102	Sea Anchor / Gunwale Storage Bin	135	Low Profile Hatch Covers for Lewmar
20	Heavy Duty T-Tops - Console Mount (NEW)		PEDESTALS & SWIVELS		LADDERS	136	High Profile Hatch Covers for Lewmar
21	Heavy Duty T-Tops - Deck Mount (NEW)	66	Pedestal Slider (NEW)	104	Short Base / Long Base 316 SS Ladder	137	Universal Hatch Covers
22	Seagull T-Top - Retractable	66	Titan / Metal Swivels	105	Gunwale / Fold Away Aluminium Ladder	138	Universal Winch Covers
23	Signature T-Top	66	Aluminium Swivels (NEW)	106	Handrails	139	Hatch Mosquito Net (NEW)
24	Fisherman Top	67	Economy / Fixed Pedestals		TRAILER ACCESSORIES	140	Cockpit Table Covers
25	Targa Top (NEW)	68	Adjustable Pedestal	108	Trailer Guide Poles	141	Wheel Covers
26	Deck Top / Components	69	Waverider Pedestal	110	Stone Guard	142	Sailboat Awning
28	Bow & Stern Shade Extension	70	Dome Base Pedestal		HOOKS, PADDLES & OARS		
29	Free Standing T-Top Extender (NEW)	71	Flat Base Pedestal	112	Boat Hooks / Paddles		
30	Enclosure T-Top / Console Cover for T-Top	72	Boat Seat Boxes (NEW)	113	Standard with T Handle / Telescopic Paddles		
	BOAT COVERS		BOAT SEATS	114	Kayak Paddles / Asymmetric Kayak Paddles		
32	Jumbo Boat Cover	74	Skipper Deluxe High Back Seat (NEW)	115	Flat Blade Oars		
33	Pilot/Cruiser Boat Cover	76	Skipper Boat Seat	116	Aluminium Oars		
33	T-Top Boat Cover	77	Skipper Deluxe Seat (NEW)	117	Aluminium Oars for Inflatable Dinghy (NEW)		
34	Bowrider / XL Bowrider Boat Cover	78	Sirocco Seat	117	Aluminium Telescopic Oars (NEW)		
35	Runabout / XL Runabout Boat Cover	80	Deluxe Seat	118	Heavy Duty Oars	1	
36	Centre / Side Console Boat Cover	81	High Back Deluxe Seat	119	Heavy Duty Oars - Split Shaft		
37	Cabin / Open Boat Cover	82	C-Seat	120	Outboard Backing Plate	1	
38	Universal Jet Ski Cover	83	Fisherman Seat	121	Large / Mini Signal Horn		
38	Jet Ski Cover for Kawasaki (NEW)	84	Boat Seat Covers	121	Trumpet Safety Fog Horn (NEW)		

UPRIC



STAINLESS STEEL BIMINI TOPS



CRUISER BIMINI TOPS



Premium quality bimini tops with integrated storage boot - Top stitched double seams, sewn with UV bonded thread for maximum strength.

- Integrated storage boot & support poles supplied.
- 316 stainless steel components.

SAILBOAT BIMINI TOPS





ATLAS GOLDEN RANGE DOPE DYED POLYESTER CANVAS 400 g/m² - 11.8 oz/yd²

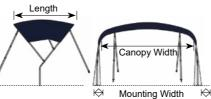




NA 066-3 1.55m 2.5m 2.55m 2.4 - 2.7m	
NA 066-3 1.55m 2.5m 2.55m 2.4 - 2.7m	
	Length
NA 066-4 1.55m 2.5m 2.85m 2.7 - 3.0m	
	Sin A Canopy Widtl
NA 066-5 1.55m 2.5m 3.15m 3.0 - 3.3m ^T	\pm / \setminus / \setminus /



SKU	HEIGHT	LENGTH	CANOPY WIDTH	MOUNTING WIDTH	
NA 065-1	1.35m	1.3m	1.95m	1.8 - 2.1m	
NA 065-2	1.35m	1.3m	2.25m	2.1 - 2.4m	
NA 065-3	1.55m	1.6m	2.55m	2.4 - 2.7m	`_ ^
NA 065-4	1.55m	1.6m	2.85m	2.7 - 3.0m	Height
NA 065-5	1.55m	1.6m	3.15m	3.0 - 3.3m	Ť



6

STAINLESS STEEL BIMINI TOPS



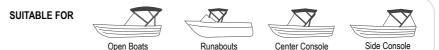
3 BOW STAINLESS STEEL BIMINI TOPS

- Premium quality bimini tops with integrated storage boot Top stitched double seams, sewn with UV bonded thread for maximum strength.
- Integrated storage boot & support poles supplied.

- 316 stainless steel components.











Center Console

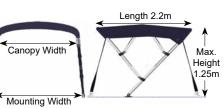
Side Console

CANOPY MOUNTING WIDTH SKU WIDTH MA 262-1 1.4m 1.5 - 1.7m 1.7 - 1.9m MA 262-2 1.6m MA 262-3 1.8m 1.9 - 2.1m F062-1, F062-2, F062-3 - Replacement Fabric |


*COLOUR SKU REQUIRED WHEN ORDERING e.g MA 262-1B



SKU	CANOPY WIDTH	MOUNTING WIDTH
MA 263-1	1.4m	1.5 - 1.7m
MA 263-2	1.6m	1.7 - 1.9m
MA 263-3	1.8m	1.9 - 2.1m
MA 263-4	2.0m	2.1 - 2.3m
	063-3, F063-4- Replaceme EQUIRED WHEN ORDER	



STAINLESS STEEL COMPONENTS



MA 051-64

MA 051-64

Open Knuckles on Both Ends

MA 051-60

MA 051-61

MA 051-62

MA 051-63

Maximum Width 1.9m * Framework can be trim 35 UPRIGHT S 12

ALUMINIUM BIMINI TOPS



SKU

MA 060-1

MA 060-2

MA 060-3

Heigh

1.1m

ROOF TOPPER FOLDING 2 BOW BIMINI TOPS



ATLAS GOLDEN RANGE DOPE DYED POLYESTER CANVAS 400 g/m² - 11.8 oz/yd²

Premium quality bimini tops for roof topper boats

- Innovative self-locking tension hook system.
- Stores neatly in the included bag when not in use.
- Sturdy Ø25mm aluminium tubing.



2 BOW CLASSIC BIMINI TOPS



Premium quality bimini tops with integrated storage boot


1.0m

1.2m


1.4m

*COLOUR SKU REQUIRED WHEN ORDERING e.g MA 060-1B

F060-1, F060-2, F060-3 - Replacement Fabric |



Open Boats	Inflatable



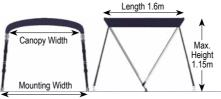
1.3 - 1.5m

1.5 - 1.7m



Optional Components Inflatable Boat Mounts available 50390 DECK MOUNT







- FOLDABLE DESIGN

ALUMINIUM BIMINI TOPS



3 BOW CLASSIC BIMINI TOPS



Ø25mm ALUMINIUM TUBE 1.6mm WALL THICKNESS





ATLAS

4 BOW CLASSIC BIMINI TOPS

ATLAS GOLDEN RANGE DOPE DYED POLYESTER CANVAS 400 g/m² - 11.8 oz/yd²



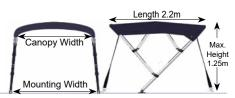
Premium quality bimini tops with integrated storage boot

SKU	CANOPY WIDTH	MOUNTING WIDTH
MA 062-1	1.4m	1.5 - 1.7m
MA 062-2	1.6m	1.7 - 1.9m
MA 062-3	1.8m	1.9 - 2.1m
062-1 E062-2	E062-3 - Replacement Eabric	1

F062-1, F062-2, F062-3 - Replacement Fabric | *COLOUR SKU REQUIRED WHEN ORDERING e.g MA 062-1B



SKU	CANOPY WIDTH	MOUNTING WIDTH		
MA 063-1	1.4m	1.5 - 1.7m		
MA 063-2	1.6m	1.7 - 1.9m		
MA 063-3	1.8m	1.9 - 2.1m		
MA 063-4	2.0m	2.1 - 2.3m		
F063-1, F063-2, F063-3, F063-4- Replacement Fabric *COLOUR SKU REQUIRED WHEN ORDERING e.g MA 063-1B				





WHITEWATER BIMINI - WITH ROCKET LAUNCHER



Ø25mm ALUMINIUM TUBE 1.6mm WALL THICKNESS

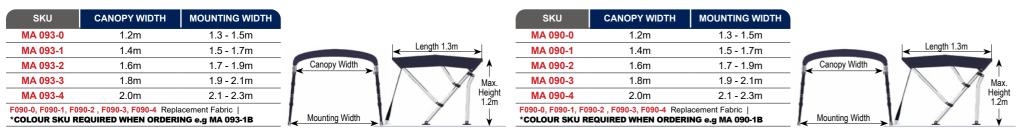








(Blue)B (Black) BK (Grey)G (Sand)S (Marron)M



WHITEWATER BIMINI TOPS





WHITEWATER PRO BIMINI - WITH ROCKET LAUNCHER







ATLAS GOLDEN RANGE DOPE DYED POLYESTER CANVAS 400 g/m² - 11.8 oz/yd²




SKU	CANOPY WIDTH	MOUNTING WIDTH
MA 099-1	1.3m	1.5 - 1.7m
MA 099-2	1.5m	1.7 - 1.9m
MA 099-3	1.7m	1.9 - 2.1m
F099-1. F099-2. F	099-3 Replacement Fabric	

*COLOUR SKU REQUIRED WHEN ORDERING e.g MA 099-1B

	< Length 1.3m
Canopy Width	\uparrow
	Max. Heigh 0.9m
Mounting Width	0.9m
Mounting Width	

SKU	CANOPY WIDTH	MOUNTING WIDTH
MA 095-1	1.3m	1.5 - 1.7m
MA 095-2	1.5m	1.7 - 1.9m
MA 095-3	1.7m	1.9 - 2.1m





BOAT ARCH



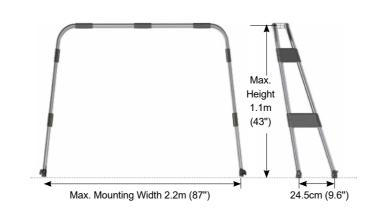
Ø32mm STAINLESS STEEL Tube 1.2mm WALL THICKNESS


MAX. HEIGHT MAX. MOUNTING WIDTH

2.2m (87")

The free-standing Oceansouth boat arch is an excellent addition to your boat. It is easily assembled and features unique universal mounts. The universal base mount has a beveled base, enabling a variety of possible mounting positions.

- 32mm (1 1/4") tube & AISI 316 stainless steel.
- Designed to fit any boat.
- Foldable for storage & trailering.
- Supplied support plates allow for the installation of
- lights and navigation Instruments.
- Adjustable width and height.











14

MA 009

1.1m (43")

ROCKET LAUNCHERS





FREE STANDING ROCKET LAUNCHER



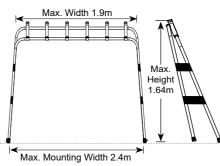
Ø32mm ALUMINIUM TUBE 1.6mm WALL THICKNESS

The Oceansouth free-standing rocket launcher is a fantastic upgrade for your boat, allowing rods to be safely stowed above deck space. It is easily assembled and features unique universal mounts. The universal base mount has a beveled base, enabling a variety of

possible mounting positions.

- 6 Hi-Impact non-corrosive polymer rod holder - metallic finish. - All connectors and mounts made from marine grade nylon.
- Crossbars can be used to mount equipment.

SKU	MAX.	MAX.	MAX. MOUNTING
	WIDTH	HEIGHT	WIDTH
MA 100	1.9m	1.64m	2.4m



'CLAMP ON' ROCKET LAUNCHER

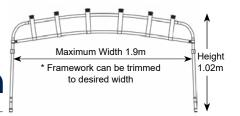


Ø25mm ALUMINIUM Tube 1.6mm WALL THICKNESS

The 'clamp-on' rocket launcher has been designed to team with just about any bimini or canopy with 25mm framework. The sleek and robust design will compliment any boat top.

- Attaches to bimini constructed with 25mm tube.
- Fits biminis or canopies up to 1.9m canopy width.
- Alloy double knuckle clamp attaches
- rocket launcher firmly to bimini frame. - All fasteners made from 316 grade stainless steel.
- Can be trimmed to suit your bimini width.


SKU	MAXIMUM WIDTH
MA 110	1.9m





BIMINI TOP EXTENSION





SKU	А	В	
MA 046-1	1.7m	1.7m	
MA 046-2	1.7m	2.1m	
*COLOUR SKU REQUIRED WHEN ORDERING e.g MA 046-1B			

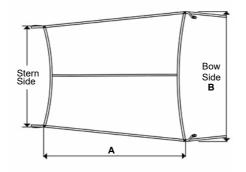
This versatile sunshade kit extends the shaded area of the bimini. It takes only a few minutes to install and is easily folded for compact storage. It can be used while anchored or motoring at up to 20 knots.

- Ø32mm - Ø25mm adjustable aluminium poles

with tapered collar ends, fit securely into rod holder mounts.

- Excellent tear and abrasion resistance.
- Polyester webbing straps with adjustment buckles.


- Webbing reinforced surround edges and attachment loops.





BIMINI EXTENSIONS





ROCKET LAUNCHER BIMINI TOP EXTENDER

ATLAS AIRFLOW POLYESTER/PVC CANVAS 320 g/m² - 9.44 oz/yd²



 Quick setup and release

 SKU
 WIDTH

 LENGTH

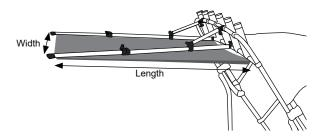
 A 044-1
 1.37m

 MA 044-2
 1.82m
 2.52m

 *COLOUR SKU REQUIRED WHEN ORDERING e.g MA 044-1B

Oceansouth's new rocket launcher bimini top extender was designed for effortless installation. It provides reliable sun protection and is easy to uninstall and store when not in use.

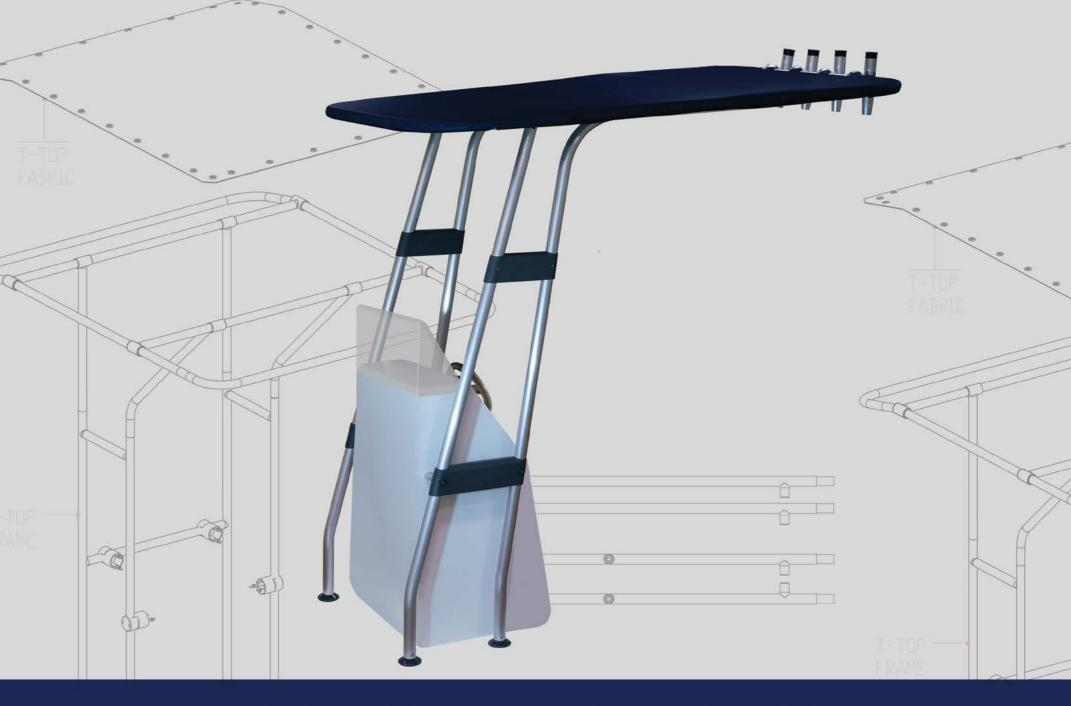
- Secures tightly to the boat's existing rod rack with rail mounts, thumb screws, web strapping and buckles for a firm hold.
- Made with lightweight yet strong 25mm anodised aluminium poles for durability and adjustability.
- Compatible with oceansouth clamp-on rod racks and most 25mm stainless steel or aluminium frames.
- Provides reliable sun protection and is easy to remove and store when unused.
- Marine-Grade durability: UV-treated fabric withstands harsh conditions and handles speeds up to 30 knots.



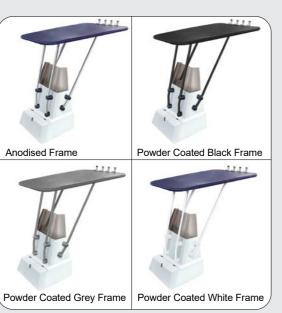
COMPONENTS



T-TOPS & BOAT TOPS

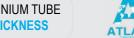






HEAVY DUTY - CONSOLE MOUNT

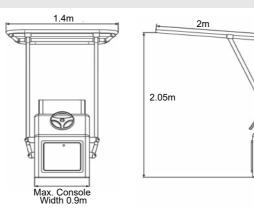














SKU	DESCRIPTION
MA 185W	Powder Coated White Frame
MA 185G	Powder Coated Grey Frame
MA 185BK	Powder Coated Black Frame
MA 185A	Anodised Frame
*COLOUR SK	U REQUIRED WHEN ORDERING e.g MA 185W-B

*COLOUR SKU REQUIRED WHEN ORDERING e.g MA 185W-B

- Top can be removed for storage.

- Optional rod holders & accessory mounts available.
- All connectors & mounts made from marine grade polymers.
 - 316 grade stainless steel fasteners.

HEAVY DUTY T-TOPS



HEAVY DUTY - DECK MOUNT





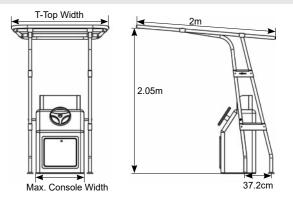


SKU	DESCRIPTION	T-TOP WIDTH	MAX. CONWIDTH
MA 182W	Powder Coated White	1.4m	0.9m
MA 182G	Powder Coated Grey	1.4m	0.9m
MA 182BK	Powder Coated Black	1.4m	0.9m
MA 182A	Anodised	1.4m	0.9m
MA 183W	Powder Coated White	1.6m	1.1m
MA 183G	Powder Coated Grey	1.6m	1.1m
MA 183BK	Powder Coated Black	1.6m	1.1m
MA 183A	Anodised	1.6m	1.1m

*COLOUR SKU REQUIRED WHEN ORDERING e.g MA 182W-B

- Top can be removed for storage.

- Optional rod holders & accessory mounts available.
- All connectors & mounts made from marine grade polymers.
- 316 grade stainless steel fasteners.









SEAGULL T-TOP (RETRACTABLE)





ATLAS GOLDEN RANGE DOPE DYED POLYESTER CANVAS 310 g/m² - 9.14 oz/yd²





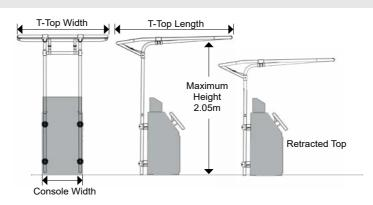


F081-0, F081-1, F081-2 Replacement Fabric | *COLOUR SKU REQUIRED WHEN ORDERING e.g MA 081-0BK

Designed to fit centre or side console boats

- Versatile mounting options.

- Adjustable height and width.
- Retractable or removable for when not in use.
- 316 grade stainless steel fasteners.





T-TOPS



SIGNATURE T-TOP

Ø32mm ALUMINIUM TUBE 1.6mm WALL THICKNESS



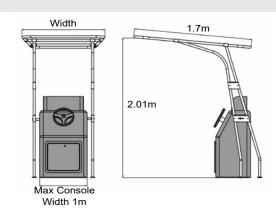


1.2m	2.01m
1.4m	2.01m

*COLOUR SKU REQUIRED WHEN ORDERING e.g MA 180A-B

The Oceansouth signature T-Top is engineered to withstand the most challenging marine conditions, ensuring longevity and reliability in harsh environments.

- Top can be removed for storage.
- 2.01m maximum height.
- Aerodynamic, sleek design.
- Optional rod holders & accessory mounts available.
- All connectors & mounts made from marine grade polymers.
- 316 grade stainless steel fasteners.





FISHERMAN TOP





ATLAS GOLDEN RANGE ATLAS DOPE DYED POLYESTER CANVAS 310 g/m² - 9.14 oz/yd²





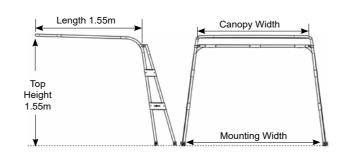
1 577



SKU	MOUNTING WIDTH	CANOPY WIDTH	
MA 050-1	1.5m - 1.7m	1.23m	
MA 050-2	1.7m - 1.9m	1.43m	
MA 050-3	1.9m - 2.1m	1.63m	
MA 050-4	2.1m - 2.3m	1.83m	
*COLOUR SKU REQUIRED WHEN ORDERING e.a MA 050-1B			

The fisherman top is designed for small to medium "open style" boats. The top offers excellent shelter from the sun and rain as well as safe mounting for equipment on board: navigation lights, antennas, deck lights, rod holders, etc.

- All connectors and mounts are made from marine-grade polymer.
- UV resistant nylon components.
- 316 grade stainless steel fasteners.
- Extremely durable and performs efficiently at speeds of up to 50 knots.
- Suitable for road trailering at moderate speeds.



420 RENEGADE S.C.



BOAT TOPS





TARGA TOP



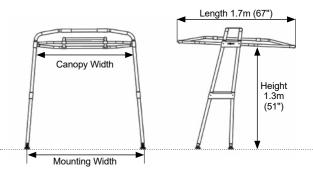


ATLAS GOLDEN RANGE DOPE DYED POLYESTER CANVAS 310 g/m² - 9.14 oz/yd²



SKU	MOUNTING WIDTH	CANOPY WIDTH
A 186BK-BK	1.5m - 1.7m (59" - 67")	1.4m (55")
A 187BK-BK	1.7m - 1.9m (67" - 75")	1.6m (63")
A 188BK-BK	1.9m - 2.1m (75" - 83")	1.8m (71")
A 189BK-BK	2.1m - 2.3m (83" - 90")	2.0m (79")

- Stylish black powder coated aluminium Ø44mm frame.
- 316-Marine grade stainless steel fasteners.
- All connectors and mounts made from marine grade nylon.
- Aerodynamic sleek design.
- Easy to remove & clean canopy fabric.
 Travels comfortably on the water at 40-50 knots.
- Optional rod holders & accessory mounts are available.
- The 44mm (1 3/4") crossbars can also be used to mount other equipment such as GPS, VHF, or navigation lights.



BOAT TOPS

COMPONENTS





DECK TOP

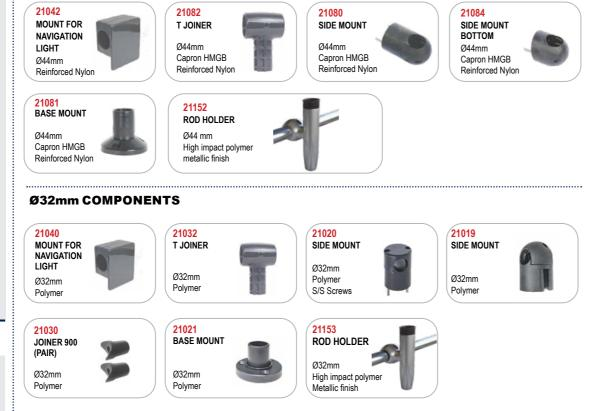


Oceansouth's deck top is the most versatile top in the marine market, designed to fit a wide range of configurations.

- Ø32mm anodised aluminium tube.
- Marine grade nylon mounts and connectors.
- Stainless steel fittings.
- Top can be removed for storage.
- Medium assembling skills required.

SKU	CANOPY LENGTH	CANOPY WIDTH	
MA 085-1	1.6m	1.8m	
MA 085-2	2.0m	2.0m	
MA 085-3	2.15m	2.15m	
MA 085-4	2.15m	2.5m	
F085-1, F085-2, F085-3, F085-4 Replacement Fabric			

Ø44mm COMPONENTS



DECK TOP COMPONENTS



26

Height 2.05m

T-TOP EXTENSIONS & COVERS





BOW SHADE EXTENSIONS

STERN SHADE EXTENSIONS

- The stern shade kit is simple to install, extending the shaded area up to 2.3m.

DOPE DYED POLYESTER CANVAS P-A ATLAS 220 g/m² - 6.5oz/yd2





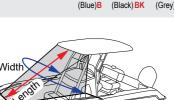
DOPE DYED POLYESTER CANVAS

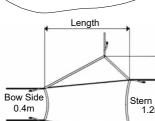
(and ATLAS

- Ideal for T-Tops, they attach effortlessly to create an extensive shaded area.

- It can also be installed for extended periods to protect cushions from damaging UV rays.
- Folds neatly away for compact storage.

SKU	LENGTH	WIDTH			
MA 047-1	2.00m (6')	2.75m (9')			
MA 047-2	2.13m (7')	2.75m (9')			
MA 047-3	2.45m (8')	2.9m (9.5')			
MA 047-4 2.75m (9') 3.05m (10')					
*COLOUR SKU REQUIRED WHEN ORDERING e.g MA 047-1B					







 Supplied v Shade's he 	vith stainless s eight can be a	teel telescopic	poles (1.3m - 2m fortable seating c) that fit securely into rod holder mounts or standing.
SKU	A	В	С	C A
MA 045-1	1.2m (4')	1.5m (5')	1.2m (4')	
MA 045-2	1.5m (5')	1.5m (5')	1.2m (4')	
MA 045-3	1.8m (6')	1.5m (5')	1.2m (4')	
MA 045-4	1.8m (6')	2.1m (7')	1.5m (5')	
MA 045-5	2.1m (7')	2.1m (7')	1.5m (5')	-
MA 045-6	2.4m (8')	2.1m (7')	1.5m (5')	- ~
MA 045-7	2.6m (8.5')	2.0m (6.5')	1.7m (5.5')	- r <u>r</u> , ,
MA 045-8	2.9m (9.5')	2.0m (6.5')	1.7m (5.5')	
MA 045-9	2.6m (8.5')	2.3m (7.5')	2.0m (6.5')	
MA 045-10	2.9m (9.5')	2.3m (7.5')	2.0m (6.5')	
MA 045-11	2.9m (9.5')	2.6m (8.5')	2.3m (7.5')	Bow Side
MA 045-12	3.2m (10.5')	2.6m (8.5')	2.3m (7.5')	- C
MA 045-13	2.9m (9.5')	2.9m (9.5')	2.6m (8.5')	
MA 045-14	3.2m (10.5')	2.9m (9.5')	2.6m (8.5')	

*COLOUR SKU REQUIRED WHEN ORDERING e.g MA 045-1B

	A	B
		F.
Bow Side C		Stern Side B
		L.





EXTENSIONS

FREE STANDING T-TOP EXTENDER

ATLAS AIRFLOW POLYESTER/PVC CANVAS 320 g/m² - 9.44 oz/yd²



Length

SKU	WIDTH	LENGTH	
MA 049-1	1.37m	1.21m	
MA 049-2	1.82m	1.52m	

*COLOUR SKU REQUIRED WHEN ORDERING e.g MA 049-1BK

The free-standing T-Top extender is a versatile sunshade extension that extends the shaded area of the boat.

- The extension kit extends the shaded area up to 1.52m
- Dope dyed polyester canvas 200g/m²
- Breathable and UV-resistant fabric.
- Supplied with stainless steel telescopic poles, fabric & polyester webbing Straps.
- Easy install into existing rod holders.
- Webbing straps easily secure to your existing T-top frame.
- Easily removed for storage.
- No tools or drilling required.







COVERS FOR T-TOPS



ENCLOSURES FOR T-TOPS



CONSOLE COVER FOR T-TOP

Center console T-Top cover is easily attached to the underside of T-Top. Designed to cover the console and helm seat.



*COLOUR SKU REQUIRED WHEN ORDERING e.g MA 083-2BK

Wrap around spray shield provides excellent protection against the rain and wind, quick and easy to fit even out at sea.

- Secure and easy attachment with
- polyester webbing straps and adjustment buckles.
- Unobstructed side and front views.
- Reinforced top and base hem for added
- strength against the strongest gales. Easily removed, roll up and stored when not in use.

SKU	SIZE	А	В	С
MA 089-2	Consoles up to 700mm	2.63m	1.70m	1.05m
MA 089-3	Consoles over 700mm	3.03m	2.10m	1.05m

BOAT COVERS



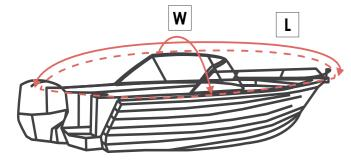
BOAT COVER MEASURING INSTRUCTIONS

OVERALL FABRIC MEASUREMENTS

OVERALL COVER DIMENSIONS

W Overall fabric width

L Overall fabric length



1. MEASURE THE OVERALL FABRIC LENGTH

Using a tape measure, take the following measurements on your boat making sure you measure from 20-30cm below the point of the bow of the boat (assume this is where the hem of the cover will be) all the way back to 20-30cm below the stern, ensuring the tape measure goes over the highest parts of the boat, ie, windscreen, bimini, roof, rocket launchers, stern bait board (whichever of these is applicable).

2. MEASURE THE OVERALL FABRIC WIDTH

Using a tape measure, take a measurement 20-30cm below the widest part of your boat on the port side gunnel and across to 20-30cm below the opposite starboard gunnel ensuring that the measurement goes over the highest part of the boat, windscreen, bimini, rocket launcher (whichever of these is applicable).



JUMBO BOAT COVER



- Specifically designed to fit centre cabin style (with bimini) boats. - High cut pattern will comfortably fit over high rails and rocket launchers. - Adjustable bow opening to accommodate bow sprit and anchor.
- Heavy duty cover, ideal for short or long term storage.
- Available in black and grey.
- Recommended for light trailering use, 60km/h maximum.

SKU	BOAT LENGTH	MAX. BEAM WIDTH	MAX. HEIGHT	FABRIC WIDTH	FABRIC LENGTH	
MA 501-0	5.2 - 5.8m	2.40m	1.35m	5250mm	7680mm	
MA 501-1	5.8 - 6.4m	2.40m	1.35m	5300mm	8180mm	
MA 501-2	6.4 - 7.0m	2.50m	1.35m	5500mm	8830mm	
MA 501-3	7.0 - 7.6m	2.70m	1.50m	5700mm	9480mm	
MA 501-4	7.6 - 8.2m	2.90m	1.50m	5900mm	10080mm	
	Use BK with the product SKU when ordering Black Cover e.g. MA 501-0BK					



BOAT COVERS

PILOT/CRUISER BOAT COVER



- Specifically designed to fit pilot/cruiser boats.
- Air vents on each side of the cover.
- Twin rope cleat for easy tightening.
- Heavy duty cover, ideal for short or long term storage.
- Supplied with large storage bag & high quality webbing straps.
- Recommended for light trailering use.

SKU	BOAT LENGTH	MAX. BEAM WIDTH	FABRIC WIDTH	FABRIC LENGTH			
MA 503-1	5.5 - 6.0m	2.5m	5900mm	8400mm			
MA 503-2	6.0 - 6.5m	2.7m	5900mm	9000mm			
MA 503-3	6.5 - 7.0m	2.7m	5900mm	9500mm			
MA 503-4	7.0 - 7.5m	2.9m	6300mm	9900mm			
MA 503-5	7.5 - 8.0m	2.9m	6300mm	10400mm			
MA 503-6	8.0 - 8.5m	3.1m	7100mm	11600mm			
MA 503-7	8.5 - 9.0m	3.1m	7100mm	12100mm			
MA 503-8	9.0 - 10.0m	3.5m	7400mm	13200mm			
MA 503-9	10.0 - 11.0m	3.5m	7400mm	14200mm			
	Use BK with the product SKU when ordering Black Cover e.g. MA 503-1BK						

T-TOP BOAT COVER



- Specifically designed to fit T-Top boats.Heavy duty cover, ideal for short or long term storage.
- Recommended for light trailering use, 60km/h maximum.

• •			
BOAT LENGTH	MAX. BEAM WIDTH	FABRIC WIDTH	FABRIC LENGTH
5.3 - 5.6m	2.6m	5900mm	7950mm
5.6 - 5.9m	2.6m	6000mm	8250mm
5.9 - 6.2m	2.6m	6100mm	8600mm
6.2 - 6.5m	2.6m	6200mm	8900mm
6.5 - 6.8m	2.6m	6300mm	9200mm
6.8 - 7.2m	2.6m	6400mm	9550mm
7.2 - 7.5m	2.6m	6500mm	9800mm
7.5 - 7.8m	2.6m	6500mm	10100mm
7.8 - 8.1m	3m	6600mm	10400mm
8.1 - 8.4m	3m	6700mm	10700mm
8.4 - 8.7m	3m	6800mm	11000mm
8.7 - 9.0m	3m	6900mm	11350mm
9.0 - 9.3m	3m	6900mm	11600mm
9.3 - 9.6m	3m	6900mm	11900mm
9.6 - 9.9m	3m	6900mm	12150mm
9.9 - 10.2m	3m	6900mm	12400mm
10.2 - 10.5m	3m	6900mm	12700mm
	5.3 - 5.6m 5.6 - 5.9m 5.9 - 6.2m 6.2 - 6.5m 6.5 - 6.8m 6.8 - 7.2m 7.2 - 7.5m 7.5 - 7.8m 7.8 - 8.1m 8.1 - 8.4m 8.4 - 8.7m 8.7 - 9.0m 9.0 - 9.3m 9.3 - 9.6m 9.6 - 9.9m 9.9 - 10.2m	5.3 - 5.6m 2.6m 5.6 - 5.9m 2.6m 5.9 - 6.2m 2.6m 6.2 - 6.5m 2.6m 6.5 - 6.8m 2.6m 6.8 - 7.2m 2.6m 7.2 - 7.5m 2.6m 7.5 - 7.8m 2.6m 7.8 - 8.1m 3m 8.1 - 8.4m 3m 8.4 - 8.7m 3m 9.0 - 9.3m 3m 9.3 - 9.6m 3m 9.6 - 9.9m 3m 9.9 - 10.2m 3m	5.3 - 5.6m 2.6m 5900mm 5.6 - 5.9m 2.6m 6000mm 5.9 - 6.2m 2.6m 6100mm 6.2 - 6.5m 2.6m 6200mm 6.5 - 6.8m 2.6m 6300mm 6.8 - 7.2m 2.6m 6400mm 7.2 - 7.5m 2.6m 6500mm 7.5 - 7.8m 2.6m 6500mm 7.8 - 8.1m 3m 6600mm 8.1 - 8.4m 3m 6700mm 8.4 - 8.7m 3m 6800mm 9.0 - 9.3m 3m 6900mm 9.1 - 9.0m 3m 6900mm 9.2 - 9.3m 3m 6900mm 9.3 - 9.6m 3m 6900mm 9.4 - 9.10.2m 3m 6900mm



BOWRIDER BOAT COVERS



- Designed with a wide cut and tailored to fit across windscreen. Fits boats with bow rails up to 150mm height and windscreens up to 600mm height.
- Available in black and grey.
- Trailerable and suitable for highway towing.

sкu	BOAT LENGTH	MAX. BEAM WIDTH	FABRIC WIDTH	FABRIC LENGTH
MA 200 - 9	4.7 - 5.0m	2.25m	3190mm	5660mm
MA 200 - 10	5.0 - 5.3m	2.40m	3360mm	5960mm
MA 200 - 11	5.3 - 5.6m	2.40m	3360mm	6300mm
MA 200 - 12	5.6 - 5.9m	2.45m	3400mm	6600mm
MA 200 - 13	5.9 - 6.3m	2.50m	3440mm	7040mm
MA 200 - 14	6.3 - 6.7m	2.50m	3440mm	7440mm
	Lies BK with the predu	at CKI Luchan and aring Di	aak Cawar a a MA 200 (DRK

Use **BK** with the product SKU when ordering Black Cover e.g. **MA 200-9BK**



Premium quality covers suitable for large bowriders or runabouts without bowrails.
 Available in two styles - for Inboard motors or for outboard Motors.

SKU	BOAT LENGTH	WIDTH	FABRIC WIDTH	FABRIC LENGTH
	BOATS WITH O	UTBOARD MOT	ORS	
MA 200A-15	6.7m - 7.2m (21' 9" - 22' 6")	2.7m (8' 8")	5.1m	9.4m
MA 200A-16	7.2m - 7.8m (22' 7" - 25' 6")	2.7m (8' 8")	5.1m	10m
MA 200A-17	7.8m - 8.4m (25' 7" - 27' 6")	2.9m (9' 6")	5.3m	10.6m
MA 200A-18	8.4m - 9.0m (27' 7" - 29' 6")	3.1m (10' 2")	5.5m	11.2m
MA 200A-19	9.0m - 9.6m (29' 7" - 31' 6")	3.1m (10' 2")	5.5m	11.7m
MA 200A-20	9.6m - 10.2m (31' 7" - 33' 6")	3.1m (10' 2")	5.5m	12.3m
	BOATS WITH	INBOARD MOTO	RS	
MA 200B-15	6.7m - 7.2m (21' 9" - 22' 6")	2.7m (8' 8")	5.1m	9m
MA 200B-16	7.2m - 7.8m (22' 7" - 25' 6")	2.7m (8' 8")	5.1m	9.6m
MA 200B-17	7.8m - 8.4m (25' 7" - 27' 6")	2.9m (9' 6")	5.3m	10.1m
MA 200B-18	8.4m - 9.0m (27' 7" - 29' 6")	3.1m (10' 2")	5.5m	10.7m
MA 200B-19	9.0m - 9.6m (29' 7" - 31' 6")	3.1m (10' 2")	5.5m	11.3m
MA 200B-20	9.6m - 10.2m (31' 7" - 33' 6")	3.1m (10' 2")	5.5m	11.9m



BOAT COVERS

RUNABOUT BOAT COVERS





Premium quality covers for large runabouts and cuddy cabin boats with bowrails.
 Available in two styles - for Inboard motors or for outboard motors.

SKU	BOAT LENGTH	WIDTH
	BOATS WITH OUTBOAR	RD MOTORS
MA 203A-15	6.7m - 7.2m (21' 9" - 22' 6")	2.7m (8' 8")
MA 203A-16	7.2m - 7.8m (22' 7" - 25' 6")	2.7m (8' 8")
MA 203A-17	7.8m - 8.4m (25' 7" - 27' 6")	2.9m (9' 6")
MA 203A-18	8.4m - 9.0m (27' 7" - 29' 6")	3.1m (10' 2")
MA 203A-19	9.0m - 9.6m (29' 7" - 31' 6")	3.1m (10' 2")
MA 203A-20	9.6m - 10.2m (31' 7" - 33' 6")	3.1m (10' 2")
	BOATS WITH INBOARD	MOTORS
MA 203B-15	6.7m - 7.2m (21' 9" - 22' 6")	2.7m (8' 8")
MA 203B-16	7.2m - 7.8m (22' 7" - 25' 6")	2.7m (8' 8")
MA 203B-17	7.8m - 8.4m (25' 7" - 27' 6")	2.9m (9' 6")
MA 203B-18	8.4m - 9.0m (27' 7" - 29' 6")	3.1m (10' 2")
MA 203B-19	9.0m - 9.6m (29' 7" - 31' 6")	3.1m (10' 2")
MA 203B-20	9.6m - 10.2m (31' 7" - 33' 6")	3.1m (10' 2")

- Tailored fit across windscreen & smooth fit to stern. - Fits boats with bow rails up to 250mm height and windscreen up to 600mm height. - Trailerable and suitable for highway towing.

SKU	BOAT LENGTH	MAX. BEAM WIDTH	FABRIC WIDTH	FABRIC LENGTH
MA 203 - 6	4.1 - 4.3m	1.95m	2990mm	5020mm
MA 203 - 7	4.3 - 4.5m	2.05m	2990mm	5220mm
MA 203 - 8	4.5 - 4.7m	2.05m	2990mm	5420mm
MA 203 - 9	4.7 - 5.0m	2.25m	3190mm	5720mm
MA 203 - 10	5.0 - 5.3m	2.40m	3360mm	6020mm
MA 203 - 11	5.3 - 5.6m	2.40m	3360mm	6320mm
MA 203 - 12	5.6 - 5.9m	2.45m	3410mm	6620mm
MA 203 - 13	5.9 - 6.3m	2.50m	3460mm	7020mm
MA 203 - 14	6.3 - 6.7m	2.50m	3460mm	7420mm



CENTRE CONSOLE BOAT COVER



SIDE CONSOLE BOAT COVER



Side Console Boat

E

- Wider cut across beam accommodates centre console.
- Fits boats with bow rails up to 350mm height and console
- (measured from Gunwale) up to 800mm height.
- Trailerable and suitable for highway towing.

Specia	l cut to	allow	room	for side	console.	
opeoid	i out to	anow	100111	IOI DIGC	00110010.	

- Fits boats with bow rails up to 150mm height and console
- (measured from Gunwale) up to 700mm in height.
- Trailerable and suitable for highway towing.

sкu	BOAT LENGTH	MAX. BEAM WIDTH	FABRIC WIDTH	FABRIC LENGTH
MA 204 - 9	4.7 - 5.0m	2.25m	3270mm	5816mm
MA 204 - 10	5.0 - 5.3m	2.40m	3420mm	6115mm
MA 204 - 11	5.3 - 5.6m	2.40m	3420mm	6415mm
MA 204 - 12	5.6 - 5.9m	2.45m	3470mm	6715mm
MA 204 - 13	5.9 - 6.3m	2.50m	3520mm	7115mm
MA 204 - 14	6.3 - 6.7m	2.50m	3520mm	7515mm

SKU	BOAT LENGTH	MAX. BEAM WIDTH	FABRIC WIDTH	FABRIC LENGTH
MA 205 - 6	4.1 - 4.3m	1.95m	2895mm	4960mm
MA 205 - 7	4.3 - 4.5m	2.05m	2940mm	5110mm
MA 205 - 8	4.5 - 4.7m	2.05m	2995mm	5397mm
MA 205 - 9	4.7 - 5.0m	2.25m	3195mm	5697mm
MA 205 - 10	5.0 - 5.3m	2.40m	3445mm	5997mm
MA 205 - 11	5.3 - 5.7m	2.40m	3445mm	6297mm



BOAT COVERS



CABIN CRUISER BOAT COVER



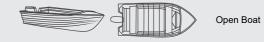
- Tailored profile cut to accommodate cabin.

- Trailerable and suitable for highway towing.

Cabin Cruiser Boat

- Fits boats with bow rails up to 400mm height and windscreen or cabin up to 900mm height.

OPEN BOAT COVER



- Smooth fit across boat and around hull.
- Fits boats with bow rails up to 150mm height.
- Available in black and grey.
- Trailerable and suitable for highway towing.

SKU	BOAT LENGTH	MAX. BEAM WIDTH	FABRIC WIDTH	FABRIC LENGTH
IA 201 - 9	4.7 - 5.0m	2.25m	3360mm	5640mm
IA 201 - 10	5.0 - 5.3m	2.40m	3900mm	5940mm
IA 201 - 11	5.3 - 5.6m	2.40m	3900mm	6300mm
IA 201 - 12	5.6 - 5.9m	2.45m	3950mm	6600mm
IA 201 - 13	5.9 - 6.3m	2.50m	4040mm	7140mm
MA 201 - 14	6.3 - 6.7m	2.50m	4040mm	7540mm

SKU	BOAT LENGTH	MAX. BEAM WIDTH	FABRIC WIDTH	FABRIC LENGTH	
MA 202 - 3	3.5 - 3.7m	1.60m	2050mm	4300mm	
MA 202 - 4	3.7 - 3.9m	1.70m	2150mm	4500mm	
MA 202 - 5	3.9 - 4.1m	1.80m	2250mm	4700mm	
MA 202 - 6	4.1 - 4.3m	1.95m	2400mm	4900mm	
MA 202 - 7	4.3 - 4.5m	2.05m	2500mm	5100mm	
MA 202 - 8	4.5 - 4.7m	2.05m	2500mm	5300mm	
MA 202 - 9	4.7 - 5.0m	2.25m	2700mm	5600mm	
MA 202 - 10	5.0 - 5.3m	2.4m	2700mm	5900mm	
MA 202 - 11	5.3 - 5.6m	2.4m	2700mm	6200mm	
Use BK with the product SKU when ordering Black Cover e.g. MA 202-3BK					





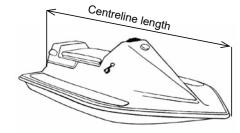
UNIVERSAL JET SKI COVER

- A durable cover available in 3 sizes.
- Fits a variety of Jet ski styles.
- Water resistant and breathable.
- An excellent choice for year round storage or an economical trailerable cover.
 Shock cord in hem for easy fit & secure tie down straps to tie it down for trailering.

COVERS FOR KAWASAKI

- UV treated.
- Soft felt-lined underside.
- Internal 025mm web strap integrated into the hem.
- Adjustable buckle for ease of securing, no external straps required.
 Suitable for covering the Jet Ski/PWC whilst on a trailer, dry dock, pontoon or even when beached. *Kawasaki, Seadoo and Yamaha models from 2020 onward*





SKU	CENTRELINE LENGTH
MA 077-1	2.5 - 2.9m
MA 077-2	2.9 - 3.4m
MA 077-3	3.4 - 3.7m







JET SKI COVERS




COVERS FOR SEADOO







SKU	SEADOO BRAND
MA 077-S305	FISHPRO SCOUT 130
MA 077-S501	FISHPRO SCOUT 170
MA 077-S502	FISHPRO TROPHY 170
MA 077-S302	GTI 130
MA 077-S303	GTI SE 170
MA 077-S301	GTR 230
MA 077-S401	GTX 170
MA 077-S402	GTX 230
MA 077-S403	GTX LIMITED 300
MA 077-S304	RXP-X RS 300
MA 077-S404	RXT-X RS 300
MA 077-S101	SPARK 2UP
MA 077-S201	SPARK 3UP
MA 077-S102	SPARK TRIXX 2UP
MA 077-S102	SPARK TRIXX 3UP
MA 077-S405	WAKE PRO



SKU	YAMAHA BRAND
MA 077-Y203	EX
MA 077-Y202	EX DELUXE
MA 077-Y204	EXR
MA 077-Y404	FX CRUISER HO
MA 077-Y402	FX CRUISER SVHO
MA 077-Y401	FX LIMITED HO
MA 077-Y403	FX SVHO
MA 077-Y303	GP 1800
MA 077-Y302	GP 1800R HO
MA 077-Y301	GP 1800R SVHO
MA 077-Y501	JETBLASTER
MA 077-Y101	SUPERJET
MA 077-Y304	VX CRUISER
MA 077-Y306	VX CRUISER HO
MA 077-Y305	VX DELUXE





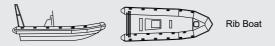
INFLATABLE BOAT COVER



- Designed to fit inflatable boats with low consoles and their outboard motors.
- Ideal for winter or long-term storage.
- Provides full protection for the boat.
- Double stiched lapped seam with the highest quality UV threads that ensures an extended life expectancy.
- 6mm braided rope encased in hem , rope ratchet for easy gathering and tighten down the cover.
- Storage bag supplied with a full set of rope ends, rope cleats and tie-down rope.

SKU	BOAT LENGTH	MAX. BEAM WIDTH	FABRIC WIDTH	FABRIC LENGTH
MA 601 - 1	2.3 - 2.6m	1.5m	2350mm	3280mm
MA 601 - 2	2.6 - 2.9m	1.55m	2450mm	3580mm
MA 601 - 3	2.9 - 3.2m	1.65m	2550mm	3930mm
MA 601 - 4	3.2 - 3.6m	1.75m	2660mm	4330mm
MA 601 - 5	3.6 - 3.9m	1.90m	2810mm	4650mm
MA 601 - 6	3.9 - 4.3m	2.00m	3000mm	5112mm
MA 601 - 7	4.3 - 4.7m	2.10m	3100mm	5510mm

STYLE A - TRAILERABLE WITH REAR OPENINGS FOR ROLL BARS / ARCHES



- Trailerable and suitable for highway towing.
- Provide full protection for the boat.
- Double stitched overlap seams for added strength.
- Durable and available in range of sizes.

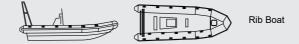
SKU	BOAT LENGTH	MAX. BEAM WIDTH	FABRIC WIDTH	FABRIC LENGTH
MA 602 - 6	3.9 - 4.2m	2.1m	3700mm	6000mm
MA 602 - 7	4.3 - 4.6m	2.1m	3700mm	6000mm
MA 602 - 8	4.7 - 5.0m	2.3m	3700mm	6000mm
MA 602 - 9	5.1 - 5.3m	2.3m	3800mm	6600mm
MA 602 - 10	5.4 - 5.6m	2.3m	3900mm	7000mm
MA 602 - 11	5.7 - 5.9m	2.3m	4000mm	7300mm
MA 602 - 12	6.0 - 6.3m	2.3m	4200mm	7600mm
MA 602 - 13	6.4 - 6.7m	2.5m	4300mm	7900mm
MA 602 - 14	6.8 - 7.1m	2.8m	4500mm	8400mm
MA 602 - 15	7.2 - 7.5m	2.8m	4600mm	8700mm
MA 602 - 16	7.6 - 7.9m	2.8m	4700mm	9100mm
MA 602 - 17	8.0 - 8.3m	2.8m	4800mm	9500mm
MA 602 - 18	8.4 - 8.7m	3.1m	5000mm	10000mm
MA 602 - 19	8.8 - 9.1m	3.1m	5100mm	10500mm

INFLATABLE BOAT COVERS



STYLE B - FULL STORAGE COVER FOR RIBS FITTED WITH ROLL BARS /ARCHES

STYLE C - FULL STORAGE COVER FOR RIBS FITTED WITH T-TOP



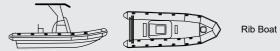
- Trailerable and suitable for highway towing.

- Ideal for winter or long-term storage.

- Provide full protection for the boat.

- Double stitched overlap seams for added strength.

SKU	BOAT LENGTH	MAX. BEAM WIDTH	FABRIC WIDTH	FABRIC LENGTH
MA 603 - 6	3.9 - 4.2m	2.1m	4850mm	6000mm
MA 603 - 7	4.3 - 4.6m	2.1m	4850mm	6000mm
MA 603 - 8	4.7 - 5.0m	2.3m	4850mm	6000mm
MA 603 - 9	5.1 - 5.3m	2.3m	4850mm	6600mm
MA 603 - 10	5.4 - 5.6m	2.3m	4850mm	7000mm
MA 603 - 11	5.7 - 5.9m	2.3m	4850mm	7300mm
MA 603 - 12	6.0 - 6.3m	2.3m	4900mm	7600mm
MA 603 - 13	6.4 - 6.7m	2.5m	5050mm	7900mm
MA 603 - 14	6.8 - 7.1m	2.8m	5350mm	8400mm
MA 603 - 15	7.2 - 7.5m	2.8m	5350mm	8700mm
MA 603 - 16	7.6 - 7.9m	2.8m	5350mm	9100mm
MA 603 - 17	8.0 - 8.3m	2.8m	5350mm	9500mm
MA 603 - 18	8.4 - 8.7m	3.1m	5650mm	10000mm
MA 603 - 19	8.8 - 9.1m	3.1m	5650mm	10500mm



- Trailerable and suitable for highway towing.

- Ideal for winter or long-term storage.
- Provide full protection for the boat.

- Double stitched overlap seams for added strength.

SKU	BOAT LENGTH	MAX. BEAM WIDTH
MA 604 - 12	6.0 - 6.3m	2.8m
MA 604 - 13	6.4 - 6.7m	2.8m
MA 604 - 14	6.8 - 7.1m	2.8m
MA 604 - 15	7.2 - 7.5m	2.8m
MA 604 - 16	7.6 - 7.9m	2.8m
MA 604 - 17	8.0 - 8.3m	2.8m
MA 604 - 18	8.4 - 8.7m	3.1m
MA 604 - 19	8.8 - 9.1m	3.1m
MA 604 - 20	9.2 - 9.5m	3.2m
MA 604 - 21	9.6 - 9.9m	3.2m
MA 604 - 22	10.0 - 10.5m	3.2m
MA 604 - 23	10.6 - 11.0m	3.2m

BOAT COVERS



Reinforced polyester webbing loops sewn into hem for easy fitting of tie-down straps.

2.05m

2.4m

2.6m

2800mm

3400mm

3400mm

5220mm

5950mm

7185mm

Recommended for light to moderate trailering.

UNIVERSAL TRAILERABLE COVER

4.0 - 4.5m

4.5 - 5.4m

5.4 - 6.4m











MA 071-2

MA 071-3

MA 071-4

4.0 - 4.5m

4.5 - 5.4m

5.4 - 6.4m

2.05m

2.4m

2.6m

2800mm

3400mm

3400mm

5220mm

5950mm

7185mm

MA 073-2

MA 073-3

MA 073-4

BOAT COVER COMPONENTS

SUPPORT POLE KIT

The Oceansouth cover support system extends the life of your cover by eliminating water pooling and debris collecting on the cover. It features the top and base solid wheel design which reduces skidding or movement of pole.

- Suits boats up to 24ft - 7.1m.

- Marine grade polymers components.
- Ø25mm Ø22mm hard anodised aluminium pole.
- 25mm webbing straps attach to top wheel extend across
- front and to the rear of boat.



- COMPLETE KIT INCLUDES: - Telescopic pole : 710mm - 1220mm with thumb screw adjuster.
- 2 wheels base and top.
- 20m adjustable webbing, quick release buckles.

BOAT COVER VENT



- Easily installed on cover. - Under plate locks into top dome, fastened with 4 screws (supplied). - Provides excellent ventilation around boat, preventing moisture
- build up, mould or mildew damage. Essential for long term storage.

SKU	SIZE
21065	L: 107mm W: 112mm D: 35mm



TWIN ROPE CLEAT (Ratchet)

- Suits 8mm rope.
- Roller guides & twin cleats allow for easy tightening of boat cover rope.

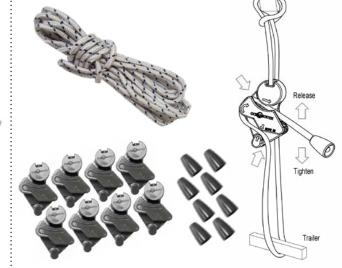
TIE DOWN STRAP SET WITH BUCKLES

- Set of 4 adjustable tie downs.
- Polyester woven webbing 25mm x 2.3 m.
- UV nylon quick release buckles.

TIE DOWN PACKAGE OF 4 (P4)



TIE DOWN PACKAGE OF 8 (P8)



SKU	DESCRIPTION			
P4	Tie Down Package of 4 (P4)			
P8	Tie Down Package of 8 (P8)			

ATLAS FABRICS



Blue - 500011 Black - 500010 Sand - 500014

FABRIC FEATURES

27	┥┝	×**	100 000 000 000 000 000 000 000 000 000	-)0(-	*:.
100% HIGH TECH POLYESTER	FABRIC WIDTH ≈ 1.83 cm	≈ 310 g/m² (9.14 oz/yd²)	WATER COLUMN ≥ 150 mbar	LIGHT FASTNESS Note 6-7	WEATHER FASTNESS Note 6-7
*??~	₄⊳		Ä		UV
TENSILE STRENGTH ≈ 2200 N ¹ 1300 N ²	ELONGATION ≈ 40 % ¹ 30 % ²	WATER REPELLENCY Note 100	OIL/CHLORINE REPELLENCY Note 4	COATING Polyurethan [PU]	UV INDEX UPF 50+

(and

ATLAS"

DOPE DYED POLYESTER

WITH SOFT NON-WOVEN

POLYESTER BACKING

340 g/m² - 10.3 oz/yd2

MARINE FABRIC

OXFORD WEAVE


(and



Grey - 500015 Black - 500016

FABRIC FEATURES

27	┥┝	×**	100 00 00 00 00 00 00 00 00 00 00 00 00	->	₩ **:
100% HIGH TECH POLYESTER	FABRIC WIDTH ≈ 1.60 cm	≈ 340 g/m² (10.3 oz/yd²)	WATER COLUMN ≥ 150 mbar	LIGHT FASTNESS Note 6-7	WEATHER FASTNESS Note 6-7
20	₄⊳		Ä		UV
TENSILE STRENGTH ≈ 2000 N ¹ 1150 N ²	ELONGATION ≈ 40 % ¹ 30 % ²	WATER REPELLENCY Note 100	OIL/CHLORINE REPELLENCY Note 4	COATING Polyurethan [PU]	UV INDEX UPF 50+



-ATLAS

ATLAS AIRFLOW POLYESTER/PVC CANVAS 320 g/m² - 9.44 oz/yd2

FABRIC FEATURES

27	+ ≯	
100% HIGH TECH POLYESTER & PVC	OPENNESS FACTOR 5%	≈ 320 g/m² (9.44 oz/yd²)





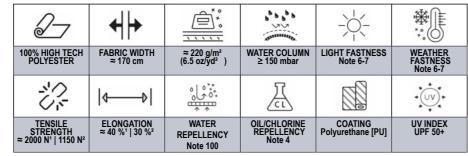
DOPE DYED POLYESTER MARINE FABRIC OXFORD WEAVE 280 g/m² - 8.2 oz/yd2



DOPE DYED POLYESTER MARINE FABRIC OXFORD WEAVE 220 g/m² - 6.5 oz/yd2

FABRIC FEATURES

Black - 500003 Grey - 500004 Blue - 500005





OUTBOARD MOTOR COVERS









Mesh Vent in vented motor cover





#10 zipper in full motor cover



SKU MERCURY ENGINE - HALF COVER	
M0000-S VERADO V12 7.6L 500HP, 600HP (2021 onwards) NEW	
M001-S V10 5.7L 400HP (2023 onwards) NEW	
M000-S 4 STROKE V8 4.6L 250 to 450HP & 200 to 300PRO XS VERADO S (2018 onwa	ards)
M00-S VERADO 6CYL 2.6L 250 to 400HP (2005 onwards)	
M02-S 4 STROKE V6 3.4L 175HP, 200HP, 225HP, 175PRO XS & SEAPRO (2018 on)	vards
M05-S VERADO 4CYL 1.7L 135HP, 150HP, 175HP, 200HP (2005 onwards)	
M10-S 4 STROKE 4CYL 3.0L 135HP, 150HP, 150XS (2011 onwards)	
M15-S 4 STROKE 4CYL 2.1L 75 to 115HP, 115 PRO XS (2014 onwards)	
M20-S 4 STROKE 4CYL 995CC 40HP, 50HP, 60HP (2008 onwards)	
M25-S 4 STROKE 3CYL 747CC 40HP (2008 onwards)	
M30-S 4 STROKE 3CYL 526CC 25HP, 30HP (2007-2021)	
M30A-S 4 STROKE 3CYL 500CC 25HP, 30HP (2022 onwards) NEW	
M35-S 4 STROKE 2CYL 333CC 15HP, 20HP (2018 onwards) 8HP, 9.9HP (2024 onwar	ds)
M40-S 4 STROKE 2CYL 209CC 8HP, 9.9HP (2006-2023)	
M45-S 4 STROKE 1CYL 123CC 4HP, 5HP,6HP (2012 onwards)	

OUTBOARD COVERS FOR MERCURY MOTORS







SKU	LEG	FULL COVER	SKU	LEG	FULL COVER
M0000-20	20"		M15-20	20"	4 STR 4CYL 2.1L
M0000-25	25"	VERADO V12 7.6L	M15-25	25"	75HP to 115HP, 115PRO > (2014 onwards)
M0000-30	30"	500HP, 600HP (2021 onwards)	M20-15	15"	4 STR 4CYL 995CC
M0000-35	35"		M20-20	20"	40HP. 50HP. 60HP
M001-20	20"	NAME 71 NEW	M20-25	25"	(2008 onwards)
M001-25	25"	V10 5.7L 400HP (2023 onwards)	M25-15	15"	4 STR 3CYL 747CC
M001-30	30"		M25-20	20"	40HP (2008 onwards)
M000-20	20"	4 STROKE V8 4.6L 250 to 450HP & 200 to	M30-15	15"	4 STR 3CYL 526CC
M000-25	25"	300PRO XS, VERADO S	M30-20	20"	25HP, 30HP
M000-30	30"	(2018 onwards)	M30A-15	15"	(2007-2021) 4 STR 3CYL 500CC
M00-20	20"	VERADO 6CYL 2.6L 250			25HP, 30HP
M00-25	25"	to 400HP	M30A-20	20"	(2022 onwards)
M00-30	30"	(2005 onwards)	M35-15	15"	4 STR 2CYL 333CC
M02-20	20"	4 STR V6 3.4L	M35-20	20"	15HP, 20HP (2018 onward
M02-25	25"	175HP, 200HP, 225HP & 175PRO XS & SEAPRO	M35-25	25"	8HP, 9.9HP (2024 onwards
M02-30	30"	(2018 onwards)	M40-15	15"	4 STR 2CYL 209CC
M05-20	20"	VERADO 4CYL 1.7L 135	M40-20	20"	8HP, 9.9HP (2006-2023)
M05-25	25"	to 200HP	M45-15	15"	4 STR 1CYL 123CC
		(2005 onwards) 4 STR 4CYL 3.0L 135HP,	M45-20	20"	4 to 6HP (2012 onwards)
M10-20	20"	150HP, 150XS	M50-15	15"	4 STR 1CYL 85CC
M10-25	25"	(2011 onwards)	M50-20	20"	2.5HP, 3.5HP (2007 onward

	SKU	LEG	FULL COVER
	M15-20	20"	4 STR 4CYL 2.1L
	M15-25	25"	75HP to 115HP, 115PRO XS (2014 onwards)
	M20-15	15"	4 STR 4CYL 995CC
	M20-20	20"	40HP, 50HP, 60HP
	M20-25	25"	(2008 onwards)
	M25-15	15"	4 STR 3CYL 747CC
\neg	M25-20	20"	40HP (2008 onwards)
	M30-15	15"	4 STR 3CYL 526CC
	M30-20	20"	25HP, 30HP (2007-2021)
\dashv	M30A-15	15"	4 STR 3CYL 500CC
	M30A-20	20"	25HP, 30HP (2022 onwards)
	M35-15	15"	4 STR 2CYL 333CC
	M35-20	20"	15HP, 20HP (2018 onwards)
	M35-25	25"	8HP, 9.9HP (2024 onwards)
	M40-15	15"	4 STR 2CYL 209CC
	M40-20	20"	8HP, 9.9HP (2006-2023)
	M45-15	15"	4 STR 1CYL 123CC
\neg	M45-20	20"	4 to 6HP (2012 onwards)
	M50-15	15"	4 STR 1CYL 85CC
	M50-20	20"	2.5HP, 3.5HP (2007 onwards)

SKU	MERCURY ENGINE - VENTED COVER	COLOUR
M0000-V	VERADO V12 7.6L 500HP, 600HP (2021 onwards) NEW	Black,White
M001-V	V10 5.7L 400HP (2023 onwards) NEW	Black,White
M000-V	4 STR V8 4.6L 250 to 450HP & 200 to 300PRO XS, VERADO S (2018 onwards)	Black,White
M00-V	VERADO 6CYL 2.6L 250HP to 400HP (2005 onwards)	Black,White
M02-V	4 STR V6 3.4L 175 to 225HP, 175PRO XS & SEAPRO (2018 onwards)	Black,White
M05-V	VERADO 4CYL 1.7L 135HP, 150HP, 175HP, 200HP (2005 onwards)	Black
M10-V	4 STR 4CYL 3.0L 135HP, 150HP, 150XS (2011 onwards)	Black
M15-V	4 STR 4CYL 2.1L 75HP to 115HP, 115HP PRO XS (2014 onwards)	Black
M20-V	4 STR 4CYL 995CC 40HP, 50HP, 60HP (2008 onwards)	Black
M25-V	4 STR 3CYL 747CC 40HP (2008 onwards)	Black
M30-V	4 STR 3CYL 526CC 25HP, 30HP (2007-2021)	Black
M30A-V	4 STR 3CYL 500CC 25HP, 30HP (2022 onwards) NEW	Black
M35-V	4 STR 2CYL 333CC 15HP, 20HP (2018 onwards) 8HP, 9.9HP (2024 onwards)	Black
M40-V	4 STR 2CYL 209CC 8HP, 9.9HP W/LIFT HARNESS (2006-2023)	Black
M45-V	4 STR 1CYL 123CC 4HP, 5HP, 6HP W/LIFT HARNESS (2012 onwards)	Black
M50-V	4 STR 1CYL 85CC 2.5HP, 3.5HP W/LIFT HARNESS (2007 onwards)	Black
	Use W with the product SKU when ordering White Cover e.g. M0000-N	/w



ATLAS SILVE DOP 340

SILVER SOFT RANGE DOPE DYED POLYESTER CANVAS 340 g/m² - 10.3oz/yd²





Mesh Vent in vented motor cover





#10 zipper in full motor cover





SKU	YAMAHA ENGINE - HALF COVER
Y000-S	XTO V8 5.6L F425A (2018 onwards)
Y00-S	V8 5.3L F350A (2007 onwards)
Y05A-S	V6 4.3L F250, F300 (2021 onwards) & F350 (2024 onwards) NEW
Y05-S	V6 4.2L F225F, F250D, F300B (2010 - 2020)
Y06-S	V6 VMAX SHO 200HP TO 250HP (2022 - 2024) NEW
Y10-S	4CYL 2.8L F150D, F175A, F200F (2015-2022)
Y10A-S	4CYL 2.8L F150D, F175A, F200F (2023 onwards) NEW
Y20-S	4CYL 1.8L F115B, F130A (2015 onwards)
Y24-S	4CYL 1.8L F75D, F90C, F100F, VMAX 90 (2017 onwards)
Y25-S	4CYL 996CC F50H, F60F, F70A (2010 to mid 2025)
Y25A-S	F50, F60, F70 (mid 2025 onwards) NEW
Y30-S	3CYL 747CC F30B, F40F (2009 onwards)
Y35A-S	2CYL 432CC F25G, F25C (2017 onwards) & F15C, F20B (2023 onwards)
Y35-S	2CYL 498CC F25D (2010-2016)
Y40-S	2CYL 362CC F15C, F20B (2007-2022)
Y45-S	2CYL 212CC F8F, F9.9J (2013 onwards)
Y50-S	1CYL 139CC F4B, F5A, F6C (2010 onwards)
Y55-S	1CYL 72CC F2.5B (2015 onwards)

OUTBOARD COVERS FOR YAMAHA MOTORS





SKU	LEG	FULL COVER	SKU	LEG	FULL COVER
Y000-25	25"		Y24-20	20"	4CYL 1.8L
Y000-30	30"	XTO V8 5.6L F425A (2018 onwards)	Y24-25	25"	F75D, F90C, F100F, VMAX 90 (2017 onwards)
Y000-35	35"				4CYL 996CC
Y00-25	25"	V8 5.3L	Y25-20	20"	F50H, F60F, F70A (2010 to mid 2025)
Y00-30	30"	F350A (2007 onwards)	Y25A-20	20"	NEW
Y05A-25	25"	V6 4.3L	125A-20	20"	F50, F60, F70 (mid 2025 onwards)
Y05A-30	30"	F250, F300 (2023 onwards)	Y30-20	20"	3CYL 747CC F30B, F40F (2009 onwards)
Y05A-35	35"	& F350 (2024 onwards)	Y35A-15	15"	2CYL 432CC
Y05-25	25"	V6 4.2L F225F, F250D, F300B	Y35A-20	20"	F25G, F25C (2017 onwards) & F15C, F20B (2023 onwards)
Y05-30	30"	(2010 - 2020)	Y35-15	15"	2 CYL 498CC
Y06-20	20"	V6 VMAX SHO	Y35-20	20"	F25D (2010-2016)
Y06-25	25"	200HP TO 250HP (2022 - 2024)	Y40-15	15"	2CYL 362CC
Y10A-20	20"	4CYL 2.8L NEW	Y40-20	20"	F15C, F20B (2007-2022)
Y10A-25	25"	F150D, F175A, F200F (2023 onwards)	Y45-15	15"	2CYL 212CC
Y10-20	20"	4CYL 2.8L	Y45-20	20"	F8F, F9.9J (2013 onwards)
Y10-25	25"	F150D, F175A, F200F	Y50-15	15"	1CYL 139CC
	_	(2015-2022)	Y50-20	20"	F4B, F5A, F6C (2010 onwards)
Y20-20	20"	4CYL 1.8L	Y55-15	15"	1CYL 72CC
Y20-25	25"	F115B, F130A (2015 onwards)	100-10	15	F2.5B (2015 onwards)

SNU	TAMARA ENGINE - VENTED COVER	COLOUR
Y000-V	XTO V8 5.6L F425A (2018 onwards)	Grey, White
Y00-V	V8 5.3L F350A (2007 onwards)	Grey, White
Y05A-V	V6 4.3L F250, F300 (2021 onwards) & F350 (2024 onwards) (NEW)	Grey, White
Y05-V	V6 4.2L F225F, F250D, F300B (2010 - 2020)	Grey
Y06-V	V6 VMAX SHO 200HP TO 250HP (2022 - 2024) NEW	Black
Y10-V	4CYL 2.8L F150D, F175A, F200F (2015-2022)	Grey, White
Y10A-V	4CYL 2.8L F150D, F175A, F200F (2023 onwards) NEW	Grey, White
Y20-V	4CYL 1.8L F115B, F130A (2015 onwards)	Grey, White
Y24-V	4CYL 1.8L F75D, F90C, F100F, VMAX 90 (2017 onwards)	Grey, White
Y25-V	4CYL 996CC F50H, F60F, F70A (2010 to mid 2025)	Grey, White
Y25A-V	F50, F60, F70 (mid 2025 onwards) NEW	Grey, White
Y30-V	3CYL 747CC F30B, F40F (2009 onwards)	Grey
Y35A-V	2CYL 432CC F25G, F25C (2017 onwards) & F15C, F20B (2023 onwards)	Grey
Y35-V	2 CYL 498CC F25D (2010-2016)	Grey
Y40-V	2CYL 362CC F15C, F20B (2007-2022)	Grey
Y45-V	2CYL 212CC F8F, F9.9J W/LIFT HARNESS (2013 onwards)	Grey
Y50-V	1CYL 139CC F4B, F5A, F6C W/LIFT HARNESS (2010 onwards)	Grey
Y55-V	1CYL 72CC F2.5B W/LIFT HARNESS (2015 onwards)	Grey
	Use W with the product SKU when ordering White Cover e.g. Y000-VW	














Mesh Vent in vented motor cover



#10 zipper in full motor cover

HALF COVER Custom fit, designed to fit your engine



SKU	SUZUKI ENGINE - HALF COVER
S000-S	V6 4.4L DF350A, DF325A, DF300B (2017 onwards)
S00-S	V6 4.0L DF250AP, DF300AP (2012 onwards)
S05-S	V6 3.6L DF200, DF225, DF250 (2003 onwards)
S06-S	4CYL 2.8L DF150AP, DF175AP, DF200AP (2014 onwards)
S10-S	4CYL 2.8L DF150, DF175 (2005 onwards)
S15-S	4CYL 2.0L DF115A, DF140A (2012-2020) DF100A (2012-2022)
S15A-S	4 CYL 2.0L DF115BG DF140BG (2021 onwards) (NEW)
S20-S	4CYL 1.5L DF70A, DF80A, DF90A (2008 onwards)
S25-S	3CYL DF40A, DF50A, DF60A (2010 onwards)
S30-S	3CYL DF25A, DF30A (2014 onwards)
S35-S	2CYL 327CC DF15A, DF20A (2012 onwards)
S40-S	1CYL 208CC DF8A, DF9.9A (2010 onwards)
S45-S	1CYL 138CC DF4A, DF5A, DF6A (2002 onwards)
S50-S	1CYL 68CC DF2.5 (2006 onwards)

OUTBOARD COVERS FOR SUZUKI MOTORS



S000-25	25"	V6 4.4L				
S000-30	30"	DF350A, DF325A, DF300B (2017 onwards)		SKU	LEG	FULL COVER
S00-25	25"	V6 4.0L		S20-20	20"	4CYL 1.5L DF70A, DF80A , DF90A
S00-30	30"	DF250AP, DF300AP (2012 onwards)		S20-25	25"	(2008 onwards)
S05-25	25"	V6 3.6L	1	S25-20	20"	3CYL DF40A, DF50A, DF60A
S05-30	30"	DF200, DF225, DF250 (2003 onwards)		S25-25	25"	(2010 onwards)
S06-25	25"	4CYL 2.8L		S30-15	15"	3CYL
S06-30	30"	DF150AP, DF175AP, DF200AP (2014 onwards)		S30-20	20"	DF25A, DF30A (2014 onwards)
S10-20	20"	4CYL 2.8L	ΙΓ	S35-15	15"	2CYL 327CC
S10-25	25"	 DF150, DF175 (2005 onwards) 		S35-20	20"	DF15A, DF20A (2012 onwards)
045.00	00"	4CYL 2.0L	I	S40-15	15"	1CYL 208CC
S15-20	20"	DF115A, DF140A		S40-20	20"	DF8A, DF9.9A (2010 onwards)
S15-25	25"	(2012-2020) DF100A (2012-2022)		S45-15	15"	1CYL 138CC
S15A-20	20"	4 CYL 2.0L NEW		S45-20	20"	DF4A, DF5A, DF6A (2002 onwards)
S15A-25	25"	DF100C, DF115BG DF140BG (2021 onwards)		S50-15	15"	1CYL 68CC DF2.5 (2006 onwards)

LEG

SKU

FULL COVER

SKU	SUZUKI ENGINE - VENTED COVER	COLOUR
S000-V	V6 4.4L DF350A, DF325A, DF300B (2017 onwards)	Black,White
S00-V	V6 4.0L DF250AP, DF300AP (2012 onwards)	Black,White
S05-V	V6 3.6L DF200, DF225, DF250 (2003 onwards)	Black,White
S06-V	4CYL 2.8L DF150AP, DF175AP, DF200AP (2014 onwards)	Black,White
S10-V	4CYL 2.8L DF150, DF175 (2005 onwards)	Black
S15-V	4 CYL 2.0L DF115A, DF140A (2012-2020) DF100A (2012-2022)	Black,White
S15A-V	4 CYL 2.0L DF115BG DF140BG (2021 onwards) NEW	Black,White
S20-V	4CYL 1.5L DF70A, DF80A, DF90A (2008 onwards)	Black,White
S25-V	3CYL DF40A, DF50A, DF60A (2010 onwards)	Black,White
S30-V	3CYL DF25A, DF30A (2014 onwards)	Black,White
S35-V	2CYL 327CC DF15A, DF20A (2012 onwards)	Black,White
S40-V	1CYL 208CC DF8A, DF9.9A W/LIFT HARNESS (2010 onwards)	Black
S45-V	1CYL 138CC DF4A, DF5A, DF6A W/LIFT HARNESS (2002 onwards)	Black,White
S50-V	1CYL 68CC DF2.5 W/LIFT HARNESS (2006 onwards)	Black
	Use W with the product SKU when ordering White Cover e.g. S000-V	w





SILVER SOFT RANGE DOPE DYED POLYESTER CANVAS 340 g/m² - 10.3oz/yd²







Mesh Vent in vented motor cover



#10 zipper in full motor cover

HALF COVER

Custom fit, designed to fit your engine



SKU

H000-S

H00-S H00A-S H05-S H10-S H10A-S H15-S

H20-S H25-S H30-S H35-S H40-S H40-S H45-S H50-S



HONDA ENGINE - HALF COVER
V8 4.9L BF300, BF350 (2024 onwards) NEW
V6 3.6L BF250 (2011-2018)
V6 3.6L BF175, BF200, BF225, BF250 (2019 onwards) NEW
V6 3.5L BF175, BF200, BF225 (2010 onwards)
4CYL 2.3L BF115, BF135, BF150 (2010-2021)
4CYL 2.3L BF115, BF135, BF140, BF150 (2022 onwards) NEW
4CYL 1.5L BF75, BF80, BF90, BF100 (2014 onwards)
3CYL 1L BF60 (2009) BFP60 (2009 onwards)
3CYL 808CC BF40, BF50 (2017 onwards)
3CYL 552CC BF25, BF30 (2002 onwards)
2CYL 350CC BF15, BF20 (2002 onwards)
2CYL 222CC BF8, BF9.9, BF10 (2000 onwards)
1CYL 127CC BF4, BF5, BF6 (2016 onwards)
1CYL 57CC BF2.3 (2014 onwards)

OUTBOARD COVERS FOR HONDA MOTORS



	FULL COVER
000-20 20"	V8 4.9L NEW
000-25 25"	 BF300, BF350 (2024 onwards)
00-20 20"	
00-25 25"	V6 3.6L BF250 (2011-2018)
00-30 30"	
00A-20 20"	V6 3.6L
00A-25 25"	BF175, BF200, BF225, BF250
00A-30 30"	(2019 onwards)
05-20 20"	V6 3.5L
05-25 25"	BF175, BF200, BF225
05-30 30"	(2010 onwards)
1 10-20 20"	4CYL 2.3L — BF115, BF135, BF150
10-25 25"	(2010-2021)
10A-20 20"	4CYL 2.3L NEW — BF115, BF135, BF140,
10A-25 25"	BF150 (2022 onwards)

SKU	LEG	FULL COVER
H15-20	20"	4CYL 1.5L
H15-25	25"	BF75, BF80, BF90, BF100 (2014 onwards)
H20-20	20"	3CYL 1L
H20-25	25"	BF60 (2009) BFP60 (2009 onwards)
H25-20	20"	3CYL 808CC
H25-25	25"	BF40, BF50 (2017 onwards)
H30-15	15"	3CYL 552CC
H30-20	20"	BF25, BF30 (2002 onwards)
H35-15	15"	2CYL 350CC
H35-20	20"	BF15, BF20
H35-25	25"	(2002 onwards)
H40-15	15"	2CYL 222CC
H40-20	20"	BF8, BF9.9, BF10 (2000 onwards)
H45-15	15"	1CYL 127CC
H45-20	20"	BF4, BF5, BF6 (2016 onwards)
H50-15	15"	1CYL 57CC
H50-20	20"	BF2.3 (2014 onwards)

l F

- F

SKU	HONDA ENGINE - VENTED COVER	COLOUR
H000-V	V8 4.9L BF300, BF350 (2024 onwards) NEW	Grey, White
H00-V	V6 3.6L BF250 (2011-2018)	Grey
H00A-V	V6 3.6L BF175, BF200, BF225, BF250 (2019 onwards) NEW	Grey, White
H05-V	V6 3.5L BF175, BF200, BF225 (2010 onwards)	Grey
H10-V	4CYL 2.3L BF115, BF135, BF150 (2010-2021)	Grey
H10A-V	4CYL 2.3L BF115, BF135, BF140, BF150 (2022 onwards) NEW	Grey, White
H15-V	4CYL 1.5L BF75, BF80, BF90, BF100 (2014 onwards)	Grey
H20-V	3CYL 1L BF60 (2009) BFP60 (2009 onwards)	Grey
H25-V	3CYL 808CC BF40, BF50 (2017 onwards)	Grey
H30-V	3CYL 552CC BF25, BF30 (2002 onwards)	Grey
H35-V	2CYL 350CC BF15, BF20 (2002 onwards)	Grey
H40-V	2CYL 222CC BF8, BF9.9, BF10 (2000 onwards)	Grey
H45-V	1CYL 127CC BF4, BF5, BF6 (2016 onwards)	Grey
H50-V	1CYL 57CC BF2.3 (2014 onwards)	Grey
	Use W with the product SKU when ordering White Cover e.g.	HOOA-VW





SILVER SOFT RANGE DOPE DYED POLYESTER CANVAS 340 g/m² - 10.3oz/yd²







Mesh Vent in vented motor cover





#10 zipper in full motor cover

HALF COVER





SKU	TOHATSU ENGINE - HALF COVER
T15-S	MFS75A, MFS90A MFS100A, MFS115A, MFS140A (2020 onwards)
T20-S	MFS40A, MFS50A, MFS60A (2020 onwards)
T25-S	MFS25D, MFS30D (2022 onwards)
T30-S	MFS15E, MFS20E (2018 onwards)
T35-S	MFS8B, MFS9.8B (2016 onwards)
T35A-S	MFS9.8CEFS, MF9.9CY (2024 onwards) NEW
T40-S	MFS4D, MFS5D, MFS6D (2020 onwards)
T45-S	MFS2.5C, MFS3.5C (2006 onwards)

OUTBOARD COVERS FOR TOHATSU MOTORS



Custom fit, designed to fit your engine







SKU	LEG	TOHATSU ENGINE - FULL COVER	
Г15-20	20"	MESZEA MESODA MESODA MESIAEA MESIADA (2020 poworda)	
Г15-25	25"	MFS75A, MFS90A MFS100A, MFS115A, MFS140A (2020 onwards)	
Г20-15	15"	MFS40A, MFS50A, MFS60A (2020 onwards)	
Г20-20	20"	WIF 340A, WIF 300A (2020 UTWAIUS)	
Г25-15	15"	MFS25D, MFS30D (2022 onwards)	
Г25-20	20"	MF 525D, MF 550D (2022 01Walds)	
Г30-15	15"	MESIEE MESOE (2018 opwords)	
Г30-20	20"	MFS15E, MFS20E (2018 onwards)	
Г35-15	15"		
Г35-20	20"	MFS8B, MFS9.8B (2016 onwards)	
Г35-25	25"		
Г35А-15	15"	MFS9.8CEFS, MF9.9CY (2024 onwards) NEW	
Г35А-20	20"	ME39.00EF3, ME9.901 (2024 Offwards)	
Г40-15	15"		
Г40-20	20"	MFS4D, MFS5D, MFS6D (2020 onwards)	
Г40-25	25"		
Г45-15	15"	MFS2.5C, MFS3.5C (2006 onwards)	
Г45-20	20"	· WI 52.56, WI 55.56 (2000 Onwards)	

SKU	TOHATSU ENGINE - VENTED COVER	COLOUR
T15-V	MFS75A, MFS90A MFS100A, MFS115A, MFS140A (2020 onwards)	Grey, White
T20-V	MFS40A, MFS50A, MFS60A (2020 onwards)	Grey, White
T25-V	MFS25D, MFS30D (2022 onwards)	Grey, White
T30-V	MFS15E, MFS20E (2018 onwards)	Grey
T35-V	MFS8B, MFS9.8B (2016 onwards)	Grey
T35A-V	MFS9.8CEFS, MF9.9CY (2024 onwards)	Grey, White NEW
T40-V	MFS4D, MFS5D, MFS6D (2020 onwards)	Grey
T45-V	MFS2.5C, MFS3.5C (2006 onwards)	Grey
	Use W with the product SKU when ordering White Cover e.g. T15-	vw





SILVER SOFT RANGE DOPE DYED POLYESTER CANVAS 340 g/m² - 10.3oz/yd²







Mesh Vent in vented motor cover



#10 zipper in full motor cover



SKU	EVINRUDE ENGINE - HALF COVER
E00-S	G2 V6 3.4L 225HP, 250HP, 300HP, 200H.O, 225H.O, 250H.O (2014 onwards)
E02-S	G2 V6 2.7L 150HP, 175HP, 200HP, 150H.O (2016 onwards)
E05-S	E-TEC V6 3.3L 225HP to 300HP, 200H.O to 250H.O (2005-2016)
E10-S	V6 2.6L 150HP, 175HP, 200HP, 135H.O, 150H.O (2004 onwards)
E15-S	E-TEC V4 1.7L 115HP, 130HP, 90H.O (2005 onwards)
E20-S	E-TEC 3CYL 75HP, 90HP, 60H.O (2003 onwards)
E25-S	E-TEC 2CYL 40HP, 50HP, 60HP (2003 onwards)
E30-S	E-TEC 2CYL 25HP, 30HP, 15H.O (2009 onwards)





OUTBOARD COVERS FOR EVINRUDE MOTORS



SKU	LEG	FULL COVER	
E00-20	20"	G2 V6 3.4L 225HP. 250HP. 300HP.	
E00-25	25"	200H.O, 225H.O,	
E00-30	30"	250H.O (2014 onwards)	
E02-20	20"	G2 V6 2.7L 150HP, 175HP, 200HP,	
E02-25	25"	150H.O (2016 onwards)	
E05-20	20"	E-TEC V6 3.3L	
E05-25	25"	225HP, 250HP, 300HP, 200H.O, 225H.O,	
E05-30	30"	250H.O (2005-2016)	

SKU	LEG	FULL COVER
E10-20	20"	V6 2.6L 150HP, 175HP, 200HP,
E10-25	25"	135H.O, 150H.O (2004 onwards)
E15-20	20"	E-TEC V4 1.7L 115HP. 130HP. 90H.O
E15-25	25"	(2005 onwards)
E20-20	20"	E-TEC 3 CYL 75HP. 90HP. 60H.O
E20-25	25"	(2003 onwards)
E25-20	20"	E-TEC 2CYL 40HP to 60HP (2003 onwards)
E30-15	15"	E-TEC 2 CYL 25HP, 30HP, 15H.O
E30-20	20"	(2009 onwards)

SKU	EVINRUDE ENGINE - VENTED COVER
E00-V	G2 V6 3.4L 225HP, 250HP, 300HP, 200H.O, 225H.O, 250H.O (2014 onwards)
E02-V	G2 V6 2.7L 150HP, 175HP, 200HP, 150H.O (2016 onwards)
E05-V	E-TEC V6 3.3L 225HP to 300HP, 200H.O to 250H.O (2005-2016)
E10-V	V6 2.6L 150HP, 175HP, 200HP, 135H.O, 150H.O (2004 onwards)
E15-V	E-TEC V4 1.7L 115HP, 130HP, 90H.O (2005 onwards)
E20-V	E-TEC 3CYL 75HP, 90HP, 60H.O (2003 onwards)
E25-V	E-TEC 2CYL 40HP, 50HP, 60HP (2003 onwards)

UNIVERSAL MOTOR COVERS





Reinforced top-stitched seams. to ensure tight fit





UNIVERSAL HALF OUTBOARD MOTOR COVER

UNIVERSAL FULL OUTBOARD MOTOR COVER



DOPE DYED POLYESTER CANVAS 340 g/m² - 10.3oz/yd²



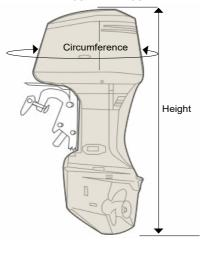
- Soft felt lining for superior protection.

- Zip up leg section with draw string to ensure tight fit.
- 9 sizes to suit 2 & 4 stroke engines.
- Reinforced top stitched seams.

SKU	FITS ENGINE SIZES	CIRCUMFERENCE	HEIGH
MA 075 - 1	UP TO 3.5HP	1260mm	980mm
MA 075 - 2	3.5 - 6HP	1400mm	1100mm
MA 075 - 3	8 - 20HP	1500mm	1250mn
MA 075 - 4	9.9 - 30HP	1650mm	1370mn
MA 075 - 5	25 - 60HP	1800mm	1440mn
MA 075 - 6	40 - 100HP	2000mm	1700mn
MA 075 - 7	70 - 150HP	2260mm	1900mn
MA 075 - 8	135 - 250HP	2485mm	1970mn
MA 075 - 9	200 - 300HP	2540mm	1980mn
MA 075 - 9L	200 - 300HP	2540mm	2100mn
*COLOUR SKI	J REQUIRED WHI	EN ORDERING e.g MA	075-1 BK



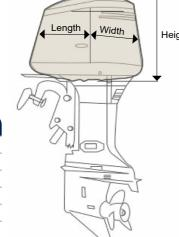


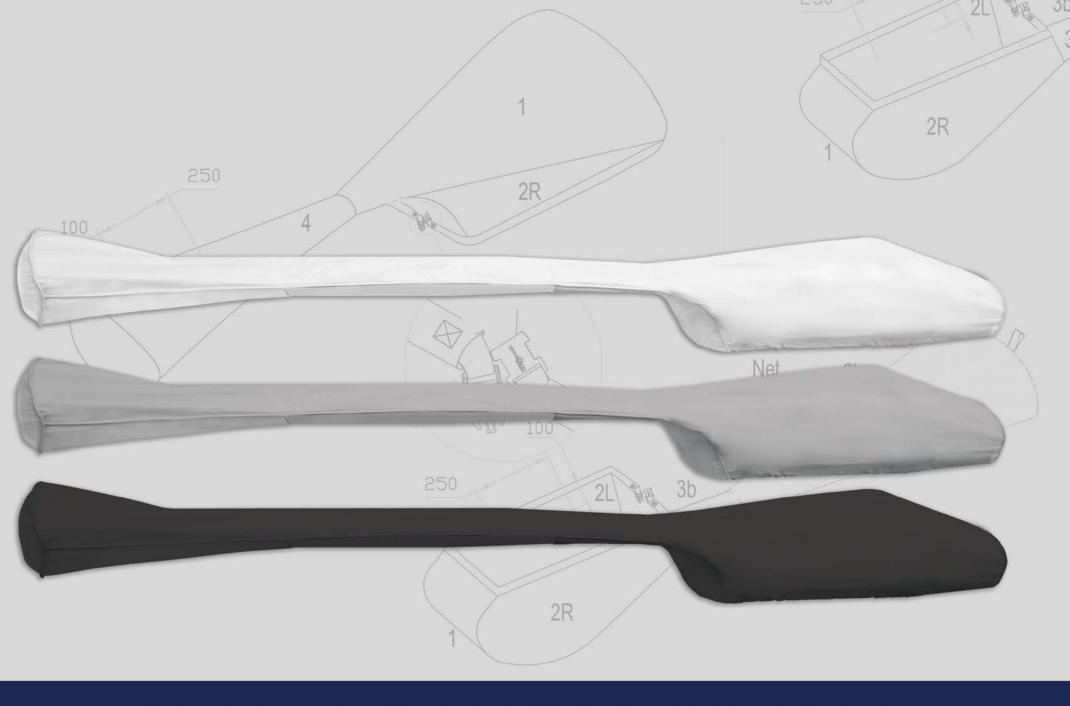


- Soft felt lining for superior protection

- Draw string to ensure tight fit.
- 6 sizes to suit 2 & 4 stroke engines
- Reinforced top stitched seams.

SKU	ENGINE SIZE	LENGTH	WIDTH	HEIGHT
MA 074 - 1	UP TO 15HP	520mm	270mm	320mm
MA 074 - 2	15 - 30HP	560mm	300mm	400mm
MA 074 - 3	30 - 60hp	620mm	360mm	490mm
MA 074 - 4	60 - 100hp	680mm	400mm	530mm
MA 074 - 5	100 - 150hp	740mm	460mm	580mm
MA 074 - 6	175 - 250hp	820mm	500mm	600mm





TROLLING MOTOR COVERS



TROLLING MOTOR COVERS FOR MINN KOTA



TROLLING MOTOR COVER

Robust Construction: Made from heavy-duty, marine-grade PVC fabric.
 Enhanced Ventilation: Mesh underside promotes excellent air circulation and efficient water drainage.

- Easy Installation: Features an elasticised hem, buckle and marine-grade nylon zipper.

SKU	MOTOR	SHAFT
TMK 01S-054		54"
TMK 01S-060	DIDTIDE	60"
TMK 01S-072	RIPTIDE TERROVA	72"
TMK 01S-087	TERROVA	87"
TMK 01S-100		100"
TMK 02S-048	RIPTIDE	48"
TMK 02S-054	POWERDRIVE	54"
TMK 09S-045		45"
TMK 09S-052	ULTREX	52"
TMK 09S-060		60"
TMK 13S-060	RIPTIDE	60"
TMK 13S-072	ULTERRA	72"
TMK 14S-060		60"
TMK 14S-072	RIPTIDE INSTINCT QUEST QUEST	72"
TMK 14S-087		87"
TMK 14S-100	QUEUT	100"

TMK 15S-087 87" TMK 15S-100 100" Use W with the product SKU when ordering White Cover e.g. TMK 01S-054W Use G with the product SKU when ordering Gray Cover e.g. TMK 01S-054G Use BK with the product SKU when ordering Use G with the product SKU when ordering	TMK 15S-060 TMK 15S-072	- RIPTIDE TERROVA QUEST	60" 72"
Use W with the product SKU when ordering White Cover e.g. TMK 01S-054W Use G with the product SKU when ordering Gray Cover e.g. TMK 01S-054G Use BK with the product SKU when ordering	TMK 15S-087		
Use W with the product SKU when ordering White Cover e.g. TMK 01S-054W Use G with the product SKU when ordering Gray Cover e.g. TMK 01S-054G Use BK with the product SKU when ordering Black Cover e.g. TMK 01S-054BK	TMK 15S-100		100"
	Use W with the p White Cover e.g. Use G with the p	TMK 01S-054W roduct SKU when ordering	
	Use W with the p White Cover e.g. Use G with the p Gray Cover e.g. 1 Use BK with the	TMK 01S-054W roduct SKU when ordering FMK 01S-054G product SKU when ordering	





 Robust Construction: Made from heavy-duty, marine-grade PVC fabric.
 Enhanced Ventilation: Mesh underside promotes excellent air circulation and efficient water drainage. - Easy Installation: Features an elasticised hem, buckle and marine-grade nylon zipper.





TROLLING MOTOR COVERS FOR MOTOR GUIDE



TROLLING MOTOR COVER




SKU	MOTOR RANGE	SHAFT	
IG 01S-036-F01	XI3 FW 55LB	36"	
IG 01S-036-S01	XI3 SW 55LB		
IG 01S-048-F01	XI3 WIRELESS FW 45LB		
IG 01S-048-F02	XI3 WIRELESS FW 55LB		
IG 01S-048-F03	XI3 WIRELESS EW 68LB		
IG 01S-048-F04	XI5 WIRELESS FW 105LB	48"	
IG 01S-048-F05	XI5 WIRELESS FW 55LB		
IG 01S-048-S01	XI3 WIRELESS SW 55LB		
IG 01S-048-S02	XI3 WIRELESS SW 80LB		
IG 01S-054-F01	XI3 WIRELESS FW 55LB		
IG 01S-054-F02	XI3 WIRELESS FW 70LB		
IG 01S-054-F03	XI3 WIRELESS FW 105LB		
IG 01S-054-F04	XI5 WIRELESS FW 55LB	54"	
IG 01S-054-F05	XI5 WIRELESS FW 80LB		
IG 01S-054-S01	XI3 WIRELESS SW 55LB		
IG 01S-054-S02	XI3 WIRELESS SW 70LB		
IG 01S-054-S03	XI5 WIRELESS SW 55LB		

SKU	MOTOR RANGE	SHAF	
TMG 01S-060-F01	XI3 WIRELESS FW 55LB		
TMG 01S-060-F02	XI3 WIRELESS FW 70LB		
TMG 01S-060-F03	XI5 WIRELESS FW 105LB		
TMG 01S-060-F04	XI5 WIRELESS FW 80LB	60"	
TMG 01S-060-S01	XI3 WIRELESS SW 70LB	_	
TMG 01S-060-S02	XI5 WIRELESS SW 105LB	_	
TMG 01S-060-S03	XI5 WIRELESS SW 80LB		
TMG 01S-072-F01	XI5 WIRELESS FW 105LB		
TMG 01S-072-F02	XI5 WIRELESS FW 80LB	- 72"	
TMG 01S-072-S01	XI5 WIRELESS SW 105LB	- 12	
TMG 01S-072-S02	XI5 WIRELESS SW 80LB	_	
TMG 02S-045-F01	TOUR 109LB	- 45"	
TMG 02S-045-F02 TOUR 82LB			
Use W with the product SKU when ordering White Cover e.g. TMG 01S-036W Use G with the product SKU when ordering Gray Cover e.g. TMG 01S-036G Use BK with the product SKU when ordering Black Cover e.g. TMG 01S-036BK			



TROLLING MOTOR COVERS FOR GARMIN



TROLLING MOTOR COVER

- Robust Construction: Made from heavy-duty, marine-grade PVC fabric.
 Enhanced Ventilation: Mesh underside promotes excellent air circulation and efficient water drainage.
- Easy Installation: Features an elasticised hem, buckle and marine-grade nylon zipper.



SKU	MOTOR RANGE	SHAFT LENGTH
TG 01S-063		63"
TG 01S-075	FORCE KRAKEN	75"
TG 01S-090		90"
TG 02S-050	FORCE	50"
TG 02S-057	FORCE	57"

Use W with the product SKU when ordering White Cover e.g. TG 01S-063W Use G with the product SKU when ordering Gray Cover e.g. TG 01S-063G



PROPELLER COVERS



SKU	PROPELLER DIAMETER	
MA 048-5	200mm (7.8")	
MA 048-4	260mm (10")	
MA 048-3	320mm (12.5")	
MA 048-2	360mm (14.3")	
MA 048-1	410mm (16")	
MA 048-0	435mm (17") Dual/Twin Propeller	

- Heavy duty UV polyester materials.

- Padded lining fabric with 1/4" closed cell foam.

- Shaped closure with press studs (no drawstring).

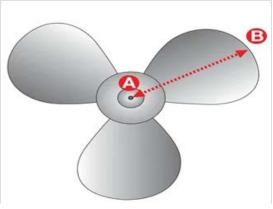
- Heavy stitching and excellent workmanship.

- Durable polyester webbing handle

(for easy transport and storage when removed from the motor).

- Non-skid interior design to prevent slippage or twisting while in transit.

- High visible red safety colour for trailering.



Line A-B x 2 = Propeller Diameter

OUTBOARD MOTOR CARRY BAG





Fits most portable outboard engines up to 30kg



- Constructed from a premium woven dope dyed polyester fabric with protective soft felt inner lining.
- Breathable & water resistant fabric.
- Adjustable heavy duty carry straps are designed to wrap
- around motor shaft and cowling for maximum security when carrying. - Dual size 10# zippers - allow easy access to motor carry handle.

340mm 560mm 1200mm 160mm

SKU	DESCRIPTION
MA 088	Outboard motor carry bag

RUBBER SCREW 100137 BACK PLATE MA RUBE 310019 ST6.3X25m 310026 310019 ST6.3X25mm

PEDESTALS & SWIVELS

SWIVELS



SOCKET PEDESTALS



ECONOMY

FIXED

Swivel top.
Top and base diagonal measurement 7" (177mm).
Aluminium tube diameter - Ø76mm.
Suitable for most standard seats.

SKU	PEDESTAL HEIGHT	
MA 769-1	7" (178mm)	
MA 769-2	13" (330mm)	

- Aluminium anodised shaft - Ø75mm.

- Powder coated aluminium casted base - Ø230mm.

- Reinforced nylon swivel top.

SKU	PEDESTAL HEIGHT	
MA 772-0	183mm	
MA 772-1	330mm	
MA 772-2	450mm	
MA 772-3	610mm	



MA 773-1

MA 773-2

ADJUSTABLE

SKU	PEDESTAL HEIGHT	
MA 773-1	365 - 500mm	
MA 773-2	450 - 635mm	

Aluminium anodised shaft Ø75mm / Ø60mm.
Powder coated aluminium casted base - Ø230mm.
Reinforced nylon swivel top.



PEDESTALS



WAVERIDER

SKU	PEDESTAL HEIGHT
MA 774-1	340 - 450mm
MA 774-2	500 - 630mm
MA 774-3	580 - 710mm

The Waverider pedestal is the ultimate in convenience and comfort. Being gas powered, it allows easy adjustment of the seat height for each individual. Additionally, it acts as a shock absorber to smooth out the ride in rough seas.

- Gas operated.

- Aluminium anodised shaft Ø75mm / Ø65mm.

- Powder coated aluminium casted base Ø230mm.

- Reinforced nylon swivel top.



DOME BASE WAVERIDER

DOME BASE

- Sold as a complete unit.

- Gas operated.

- Aluminium anodised shaft Ø75mm / Ø65 mm.
- Reinforced nylon swivel top.


- Reinforced nylon socket base.

SKU	PEDESTAL HEIGHT	
MA 778-1	370 - 450mm	
MA 778-2	500 - 630mm	
MA 778-3	580 - 710mm	
21070	Socket Base	

	- Sold
- Sold as a complete unit.	- Gas
- Aluminium anodised shaft - Ø60mm.	- Alum
- Reinforced nylon swivel top.	- Reinf
- Reinforced nylon socket base.	- Reinf

SKU	PEDESTAL HEIGHT
MA 779-1	390mm
MA 779-2	510mm
MA 779-3	670mm
21070	Socket Base

SOCKET PEDESTALS



SKU	PEDESTAL HEIGHT
MA 776-1	310 - 390mm
MA 776-2	440 - 570mm
MA 776-3	520 - 650mm
21070	Socket Base



SKU	PEDESTAL HEIGHT
MA 777-1	330mm
MA 777-2	450mm
MA 777-3	610mm
21070	Socket Base



SKU	PEDESTAL HEIGHT
MA 800-1	Boat Seat Box (Height 400mm) with Hatch
MA 800-2	Boat Seat Box with Tackle Box (Height 400mm)
MA 801-1	Boat Seat Box (Height 530mm) with Hatch
MA 801-2	Boat Seat Box with Tackle Box (Height 530mm)
MA 802-1	Hatch Tackle Box (Height 375mm x Width 275mm)
MA 802-2	Hatch Storage Box - Enclosed (Height 375mm x Width 275mm)
MA 803-1	Hatch Door and Frame (Height 375mm x Width 275mm)
MA 804-1	Fishing Tackle Box (238mm x 186mm x 52mm)

- Both sizes feature a hinged, watertight hatch door with the choice of a 5-drawer fishing tackle box or an opening directly into the seat box for dry storage.
- Both sizes include a watertight floor for added protection.
- 5-Drawer tackle box Insert, storage Insert, hatch door & frame and fishing tackle box also available for purchase separately.
- Boat Seat Box can accommodate large, heavy duty seat slides, seat swivels and captains chairs.

BOAT SEATS



SKIPPER DELUXE HIGH BACK SEATS

SKU	DESCRIPTION	COLOUR
MA 708-10	Skipper Deluxe- Folding Seat	White
MA 708-13	Skipper Deluxe- Folding Seat	Beige
MA 708-31	Skipper Deluxe- Folding Seat	Blue/White
MA 708-32	Skipper Deluxe- Folding Seat	Grey/White
MA 708-42	Skipper Deluxe- Folding Seat	Black/Grey
MA 708-43	Skipper Deluxe- Folding Seat	Black

BOAT SEATS

- High back design.

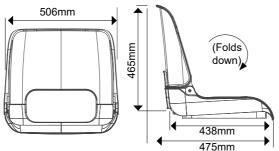
- Durable marine-grade fabric: upholstered in resilient marine-grade.
 Thick moulded foam padding:
- Durable UV-treated polymer shell.
- Premium UV-resistant marine-grade upholstery: upholstered with high-quality fabric.
- Heavy-duty plastic Inner frame.
- Folding capability.
- Versatile mounting: compatible with all standard 7" swivels.

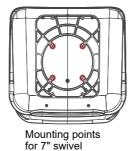


REPLACEMENT SEAT CUSHION & COVER	CODE 20331 20332 20333 20352	Grey Grey	COLOUR /White //White //Charcoal //White (5 panel)
SKU	DESCRIPTION		COLOUR
MA 703	Folding seat		Grey
MA 703 - 31	Folding seat 3 pane	1	Blue/White
MA 703 - 32	Folding seat 3 pane	1	Grey/White
MA 703 - 33	Folding seat 3 pane	1	Charcoal/Grey
MA 703 - 52	Folding seat 5 pane		Grey/White

- Deluxe model, stylish high back folding seat. Belaxe model, stylish high back folding seat.
 High - impact polymer shell.
 UV treated shell resists deterioration/fading.
 UV resistant fabric by OMNOVA.
 Professionally tailored top-stitched 3 & 5 panel designs.

- Rear storage pocket on back rest.Dense laser cut foam cushions.
- Suits standard 7" swivels or titan swivel.
- Secure the seat with 4 x ¹/₄" or M6 size 1.6" length (40mm) countersunk stainless steel screws (screws not included).









SKIPPER DELUXE SEATS

SKU	DESCRIPTION	COLOUR
MA 707-10	Skipper Deluxe- Folding Seat	White
MA 707-13	Skipper Deluxe- Folding Seat	Beige
MA 707-31	Skipper Deluxe- Folding Seat	Blue/White
MA 707-32	Skipper Deluxe- Folding Seat	Grey/White
MA 707-42	Skipper Deluxe- Folding Seat	Black/Grey
MA 707-43	Skipper Deluxe- Folding Seat	Black

- Durable marine-grade fabric:
- Thick moulded foam padding.
- Premium UV-resistant marine-grade upholstery: upholstered with high-quality fabric
- Heavy-duty plastic inner frame.
- Folding capability: the seat conveniently folds down, allowing for easy storage.
 Versatile mounting: compatible with all standard 7" swivels.



SIROCCO FOLDING SEATS

SKU	DESCRIPTION	COLOUR
MA 705 -10	Sirocco - Folding Seat	White
MA 705 -11	Sirocco - Folding Seat	Grey
MA 705 -31	Sirocco - Folding Seat	Blue/White
MA 705 -32	Sirocco - Folding Seat	Grey/White
MA 705 -33	Sirocco - Folding Seat	Grey/Charcoal
MA 705 -35	Sirocco - Folding Seat	Charcoal/Grey
MA 705 -36	Sirocco - Folding Seat	Grey/Blue

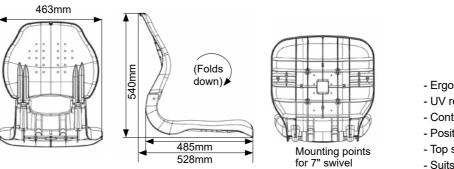
The Oceansouth sirocco folding seat is a standout in boat seat design, offering a perfect blend of style and comfort.

With its ergonomic construction, this seat elevates your boating experience by providing unparalleled comfort and a modern aesthetic.

The generously cushioned, wider seat and contoured back work together to ensure long hours of comfortable seating, making it ideal for extended outings on the water.

BOAT SEATS





- Ergonomically moulded seat frame.
- UV resistant fabric by OMNOVA.
- Contoured dense foam core.
- Positive lock Fold down back.
- Top stitched paneled design.
- Suits standard 7" swivels or Titan Swivel.

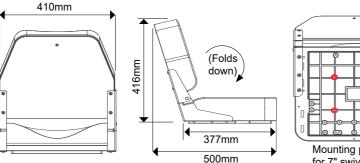


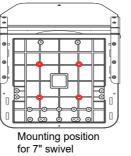


DELUXE SEATS

SKU	DESCRIPTION	COLOUR
MA 704 - 10	Deluxe – folding seat	White
MA 704 - 11	Deluxe – folding seat	Grey
MA 704 - 31	Deluxe – folding seat	Blue/White
MA 704 - 32	Deluxe – folding seat	Grey/White
MA 704 - 33	Deluxe – folding seat	Charcoal/Grey

Comfortable thick moulded foam cushions. JV resistant fabric by OMNOVA. arge aluminium powder coated hinges. Suits standard 7" swivels or Titan Swivel. Heavy duty moulded plastic inner frame.







BOAT SEATS



HIGH BACK DELUXE SEATS

SKU	DESCRIPTION	COLOUR
MA 706 - 10	High Back - Folding Seat	White
MA 706 - 12	High Back - Folding Seat	White/Grey
MA 706 - 31	High Back - Folding Seat	Blue/White
MA 706 - 32	High Back - Folding Seat	Grey/White
MA 706 - 35	High Back - Folding Seat	Charcoal/Grey
MA 706 - 36	High Back - Folding Seat	Grey/Blue

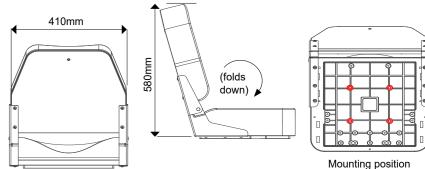
- Comfortable thick moulded foam cushions.

- UV resistant fabric by OMNOVA.

- Large aluminium powder coated hinges.

- Suits standard 7" swivels or titan swivel.

- Heavy duty moulded plastic inner frame.



Mounting position for 7" swivel

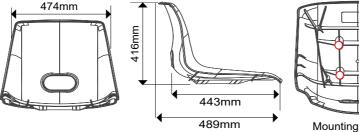


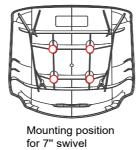
C SEATS

SKU	DESCRIPTION	COLOUR
MA 701	C-Seat	Grey
MA 701 - 31	C-Seat	Blue/White
MA 701 - 32	C-Seat	Grey/White
MA 701 - 33	C-Seat	Grey/Charcoal

- Comfortable and durable.

- UV treated shell resists deterioration/fading.
- UV resistant fabric by OMNOVA.
- Suits standard 7" swivels or Titan Swivel.Available in shell only or 4 colour options.







BOAT SEATS

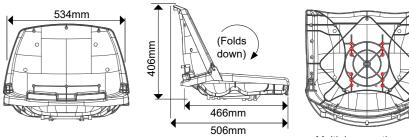


FISHERMAN SEATS

SKU	DESCRIPTION	COLOUR
MA 702	Fisherman – folding seat	Grey
MA 702 - 15	Fisherman – folding seat	Camouflage
MA 702 - 21	Fisherman – folding seat	Blue/White
MA 702 - 22	Fisherman – folding seat	Grey/White
MA 702 - 23	Fisherman – folding seat	Grey/Charcoal

- Comfortable and durable.

- UV treated shell resists deterioration/fading.
- UV resistant fabric by OMNOVA.
- Suits standard 7" swivels or titan swivel.
- Available in shell only or 4 colour options.



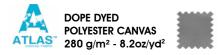
Multiple mounting points for 7" swivel Small MA 780-1



0019

SMALL COVER - FOLDING SEAT

LARGE COVER



SKU	DESCRIPTION	SIZE
MA 780 - 1	Small Cover	L 460mm x W 510mm x H 480mm
MA 780 - 2	Large Cover	L 600mm x W 560mm x H 670mm

Easy to fit and an effective solution to protecting your seats from weathering and deterioration. Surround shock cord in hem for a tight fit around bench or pedestal mounted seats.

Large Cover (MA 780-2) suits: Helm, bucket and fixed back seat.


Small Cover (MA 780-1) suits: Small folding or pedestal seats. Fold away design, covers seat when folded down, secured in place with woven strap (supplied).



MARINE FURNITURE



ALUMINIUM DECK CHAIR



SKU	COLOUR	
MF001B	Navy Blue	
MF001W	White	
MF001G	Grey	- Lightweight and compact design.
MF001PB	Pacific Blue	 Quick-drying fabric. Made from anodised aluminium
MF001S	Beige	- Moulded Rubber feet for stability.
MF001R	Red	- Fully foldable chair for easy storage.

HIGH BACK ALUMINIUM DECK CHAIR



SKU	COLOUR	
MF002B	Navy Blue	
MF002W	White	
MF002G	Grey	
MF002PB	Pacific Blue	
MF002S	Beige	
MF002R	Red	

 Lightweight and 	compact design.
-------------------------------------	-----------------

- Quick-drying fabric.
- Made from anodised aluminium
- Moulded Rubber feet for stability.
- Fully foldable chair for easy storage.





MARINE FURNITURE



(White)W (Grey)G

PREMIUM DECK CHAIR

SKU	COLOUR
1F003W	White
1F003G	Grey
NF003S	Beige
1F003B	Navy Blue

- Lightweight and compact design.
- Quick-drying fabric.
- Made from anodised aluminium

- Moulded Rubber feet for stability.

- Fully foldable chair for easy storage.

SKU	STYLE	COLOUR	
MF004W	A	White	- Light
MF004G	А	Grey	- Quic
MF005W	В	White	- Mau
MF005G	В	Grey	- Fully

htweight and compact design. lick-drying fabric. ade from anodised aluminium oulded Rubber feet for stability. Illy foldable chair for easy storage.

LARGE MARINE DECK & DOCK CHAIR

MARINE FURNITURE



FOLDING DECK TABLE

SKU	DESCRIPTION
MF006-120/75	Folding Deck Table (120cm x 75cm)
MF006-88/60	Folding Deck Table (88cm x 60cm)
MF006-61	Folding Deck Table (Round 61cm)

- Lightweight and compact design.

Quick-drying fabric.
Made from anodised aluminium

- Moulded Rubber feet for stability.

- Fully foldable chair for easy storage.

BOAT CUSHIONS



BOAT CUSHIONS

SKU	LENGTH	WIDTH	COLOUR
MA 720-1	450mm	300mm	Grey or Blue
MA 720-2	1200mm	300mm	Grey or Blue
MA 720-3	450mm	370mm	Grey or Blue
MA 720-4	1200mm	370mm	Grey or Blue
MA 720-5	1300mm	370mm	Grey or Blue
MA 720-6	1400mm	370mm	Grey or Blue
MA 720-7	1500mm	370mm	Grey or Blue
MA 720-8	1600mm	370mm	Grey or Blue
MA 720-10	450mm	420mm	Grey or Blue
MA 720-11	1600mm	420mm	Grey or Blue
MA 720-12	1700mm	420mm	Grey or Blue
MA 720-9	1800mm	370mm	Grey or Blue
MA 720-13	1800mm	420mm	Grey or Blue

*COLOUR SKU REQUIRED WHEN ORDERING e.g MA 720-1B

Oceansouth hinged type boat cushions are constructed from Atlas marine grade fabrics suitable for the rigours of salt water and high exposure to the sun and UV rays. Resilient thick foam for ultimate comfort.

- Removable when not in use, marine grade (male / female studs).
 Dense 2-1/2" (65mm) thick foam.
- Solution dyed Atlas marine fabrics 310 gsm.
- Heavy duty PVC mesh backing (allows water to drain).
- UVR 92 bonded polyester.
- Marine grade #5 derlin zippers.
- UV & weather resistant.
- Colour fastness to light grade 6-7.

BOAT CUSHIONS



BOAT CUSHIONS PVC WHITE

SKU	LENGTH	WIDTH
MA 720 - 1W	400mm	300mm
MA 720 - 2W	1200mm	300mm
MA 720 - 3W	450mm	370mm
MA 720 - 4W	1200mm	370mm
MA 720 - 5W	1300mm	370mm
MA 720 - 6W	1400mm	370mm
MA 720 - 7W	1500mm	370mm
MA 720 - 8W	1600mm	370mm
MA 720 - 9W	450mm	420mm
MA 720 - 10W	1600mm	420mm
MA 720 - 11W	1700mm	420mm
MA 720 - 12W	1800mm	370mm
MA 720 - 13W	1800mm	420mm

Oceansouth hinged type boat cushions are constructed from Atlas marine grade fabrics suitable for the rigours of salt water and high exposure to the sun and UV rays. Resilient thick foam for ultimate comfort.

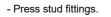
- Removable when not in use, marine grade (male / female studs).
- Dense 2-1/2" (65mm) thick foam.
- Heavy duty PVC fabric & mesh backing (allows water to drain).
- Marine grade #5 derlin zippers.
- UV & weather resistant.
- Colour fastness to light grade 6-7.



BOAT BENCH CUSHIONS



SKU	LENGTH	WIDTH	COLOUR
MA 700-1	600mm	300mm	Grey or Blue
MA 700-2	600mm	400mm	Grey or Blue
MA 700-3	1200mm	300mm	Grey or Blue
MA 700-4	1200mm	400mm	Grey or Blue
MA 700-5	1500mm	400mm	Grey or Blue



- Removable when not in use.
- Dense 50mm thick foam.
 UV resistant fabric by OMNOVA.



BOAT CUSHIONS



BOAT BENCH CUSHIONS WITH POCKETS



SKU	LENGTH	WIDTH	COLOUR
MA 710-1	600mm	300mm	Grey or Blue
MA 710-2	600mm	400mm	Grey or Blue
MA 710-3	1200mm	300mm	Grey or Blue
MA 710-4	1200mm	400mm	Grey or Blue
MA 710-5	1500mm	400mm	Grey or Blue
COLOUR SKU	REQUIRED WHEN ORDE	RING e.g MA 710-1B	

Safe storage pockets for keys/phone
 Can/bottle holder
 Press stud fittings.

- Removable when not in use.
- Dense 50mm thick foam.
 UV resistant fabric by OMNOVA.

BOAT DECK PILLOWS



Introducing the boat deck pillow, a premium accessory designed to provide comfort and relax-ation during your outdoor adventures. This versatile pillow is specifically crafted to meet the unique needs of yacht own-ers, motorboat enthusiasts and outdoor enthusiasts alike.

In addition to its suitability for yachts, motor boats and sail-boats, the boat deck pillow is a versa-tile companion for various outdoor activities. Whether you're camping, picnicking, or simply enjoying a day at the beach, this pillow ensures your comfort and relaxation wherever you go. It's portability and lightweight design makes it easy to carry and use in any outdoor setting.

- Constructed with meticulous attention to detail.
- Combines exceptional quality, durability and functionality.
- Features a robust yet lightweight design, making it easy to carry and perfect for storage.
- Built to withstand the demanding marine environment.
- Resistant to UV rays, saltwater and general wear and tear.



ATLAS GOLDEN RANGE DOPE DYED POLYESTER CANVAS 310 g/m² - 9.14 oz/yd²



(Blue) B (Pacific PB (Black) BK (Grey)G (Dark DG (Sand) S (Marron)M (White)W Blue)

Grey)

SKU	LENGTH	WIDTH
MA 730-1	400mm	400mm
MA 730-2	450mm	450mm
MA 730-3	500mm	500mm

*COLOUR SKU REQUIRED WHEN ORDERING e.g MA 730-1B

COOLER CUSHIONS



COOLER / ICE BOX CUSHIONS







COOLER/ICE BOX CUSHIONS

YETI COOLER CUSHIONS

- The interior of the cushions features a thick layer of high-density foam which provides excellent cushioning and insulation properties.
 The outer layer is made from a rugged, water-resistant OMNOVA fabric that can withstand outdoor conditions.
- Visually appealing with the choice of either white or grey fabric.
 Resistant to spills and splashes.
- Provide a comfortable and practical seating solution that combines functionality with style.

SKU	LENGTH	WIDTH
MA 740 38-24	380mm	240mm
MA 740 38-31	380mm	310mm
MA 740 45-34	450mm	340mm
MA 740 50-40	500mm	400mm
MA 740 58-40	580mm	400mm
MA 740 68-38	680mm	380mm
MA 740 73-38	730mm	380mm
MA 740 77-41	770mm	410mm
MA 740 90-43	900mm	430mm
MA 740 100-44	1000mm	440mm
MA 740 114-49	1140mm	490mm
MA 740 140-52	1400mm	520mm
MA 740 160-62	1600mm	620mm
*COLOUR SKU REQ	UIRED WHEN C	RDERING



Velcro strips located on the underside of the cushion.

SKU	YETI COOLER
MA 740 Y6	Yeti 6G
MA 740 Y24	Yeti 24
MA 740 Y35	Yeti 35
MA 740 Y45	Yeti 45
MA 740 Y65	Yeti 65
MA 740 Y75	Yeti 75
MA 740 Y105	Yeti 105
MA 740 Y110	Yeti 110
MA 740 Y125	Yeti 125
MA 740 Y160	Yeti 160
MA 740 Y210	Yeti 210



Secured to the cooler via Press Stud fittings



FISHING GEAR



SMALL BAIT BOARD

Oceansouth Bait Boards are reinforced with a unique rib core to provide a rigid and stable surface. Easily removed for cleaning and storage.

- Size 460mm x 375mm.
- Rod and rail mount feature adjustable thumbscrew
- ratchet which allows table to be fastened at the desired angle.
- Extremely strong polypropylene, tough against cuts and UV deterioration.
- 25mm Drain hole.

SKU	DESCRIPTION		
MA 104-1	Small Bait Board - Rod Holder Mount		
MA 104-2	Small Bait Board - Rail Mount (Suits Ø25mm Rails)		
MA 104-3	Small Bait Board - Lock Fast Holder Mount		

LARGE BAIT BOARD

- Size 700mm x 420mm.
- Mounts are adjustable to suit various mounting widths.
- Extremely strong polypropylene, tough against cuts and UV deterioration.
 Two mounting legs for greater stability.

SKU	DESCRIPTION	
MA 105-1	Large Bait Board - Rod Holder Mount	MA 102 - 2
MA 105-2	Large Bait Board - Rail Mount (Suits Ø25mm Rails)	Dual Rod Holder
MA 105-3	Large Bait Board - Lock Fast Holder Mount	(Pair)
MA 102-1	Single Rod Holder - Pair	
MA 102-2	Dual Rod Holder - Pair	Rod holders can be fitted to the sides of the bait boards.
		ALSO SOLD SEPARATELY





BAIT BOARDS

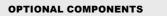
EXTRA LARGE BAIT BOARD

- Size 850mm x 460mm.

- Mounting width 570mm.

Extremely strong polypropylene, tough against cuts and UV deterioration.
Two mounting legs with 'lock fast' fitting for superior stability.
25mm drain hole, sink & rod holders.

SKU	DESCRIPTION
IA 109-1	Lock Fast Gunnel Mount
IA 109-2	Rail Mount (Suits Ø25mm Rails)
IA 109-4	Stainless Steel Handle & Rod Holders



21060-3 LOCK-FAST HOLDERS For Ø32 mm Tube





RECTANGLE 90° ROD HOLDER RECTANGLE 30° ROD HOLDER OVAL 30° ROD HOLDER

- Robust narrow head rod holders, UV stabilized polypropylene.

- Flush mount with bevelled edge, 90 degree angled shaft.
- Moulded rod gimbal in the shaft base.
- Slim line head is ideal for narrow gunwales.

- Robust narrow head rod holders, UV stabilized polypropylene.

- Flush mount with bevelled edge, 30 degree angled shaft .
- Moulded rod gimbal in the shaft base.
- Slim line head is ideal for narrow gunwales.

- Robust UV stabilized polypropylene

- rod holder with a large Oval shaped head.
- Flush mount with bevelled edge, 30 degree angled shaft.
- Moulded rod gimbal in the shaft base.

SKU	HEAD SIZE	SHAFT ID	LENGTH	COLOUR
21170	87mm x 58mm	43mm	230mm	Black
21171	87mm x 58mm	43mm	230mm	White

SKU	HEAD SIZE	SHAFT ID	LENGTH	COLOUR
21172	87mm x 63mm	43mm	240mm	Black
21173	87mm x 63mm	43mm	240mm	White

SKU	HEAD SIZE	SHAFT ID	LENGTH	COLOUR
21174	115mm x 90mm	43mm	240mm	Black
21175	115mm x 90mm	43mm	240mm	White

FISHING GEAR



QUICK LIFT ROD HOLDERS

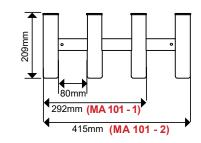
ROD RACKS - STAINLESS STEEL

Tapered spacer for secure fit into 30° rod holder mount.
Adjustable thumbscrew ratchet allows rod holders to be set at desired angle.
Holders made from tough glass filled polymer.



DESCRIPTION
2 in 1 Rod holder mount
2 in 1 Rail mount to suit 25mm railing
3 in 1 Starboard mount
3 in 1 Port mount

- Mirror finish 316 stainless steel.
- Solid construction no moving parts.
- Rounded top and bottom edges.
- Racks can be teamed together
- to multiply rod storage.
- Convenient side storage of rods.
- External rod holder diameter 42mm.
- Gimble pin rod stop.
- Internal polymer sleeve protects rod handles.



SKU	DESCRIPTION
MA 101-1	Rod Rack of 3
MA 101-2	Rod Rack of 4

FISHING GEAR



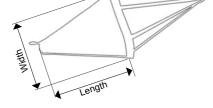
SEA ANCHOR DROGUE

Ideal for fishing, our Sea Anchor Drogue is constructed with tough PVC rip-stop fabric,reinforced nylon straps and continuous webbing for added strength

GUNWALE STORAGE BIN

- Hangs over gunwale.Ideal to store small items, bait or tackle.
- Includes holder for cup or can.
- Will fit 40mm wide gunwale.

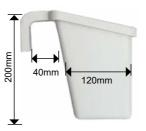
- Tough PVC rip-stop fabric.
- Opening reinforced with 50mm webbing.
 Reinforced construction woven polyester straps.
- Continuous webbing for added strength.
- Slows boat rate of drift.
- Ideal for fishing.







SKU	DESCRIPTION
MA 106-1	Bait & Storage Bin
MA 106-2	Bait,Storage Bin & Drink Holder
MA 106-3	Bait, Storage Bin & Integrated Bait Board
MA 106-3	Bait, Storage Bin & Integrated Bait Board



70 mm mm mm 250 70 m mm 5 3 00 120 mm Ø 22 mm

BOARDING LADDERS & HANDRAILS





- Step spacings 260mm. - Ladder width 300mm.

- 316 grade stainless steel fasteners and tube.

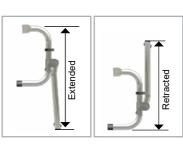
MA 034 MA 033 MA 035

*0

SHORT BASE - 316 STAINLESS STEEL

- Step spacings 260mm. - Ladder width 300mm.

- 316 grade stainless steel fasteners and tube.
- High polish Ø25mm stainless steel.



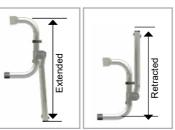
SKU	STEPS	LENGTH EXTENDED	LENGTH RETRACTED
MA 031	2	485mm	420mm
MA 032	3	745mm	670mm

LONG BASE - 316 STAINLESS STEEL

 $\mathbf{+}$

a. 🔺

SKU	STEPS	LENGTH EXTENDED	LENGTH RETRACTED
MA 033	3	645mm	470mm
MA 034	4	895mm	670mm
MA 035	5	1150mm	685mm





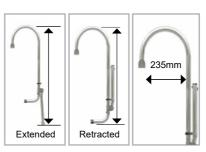


LADDERS



GUNWALE - 316 STAINLESS STEEL

- Step spacings 260mm. - Ladder width 300mm. - 316 grade stainless steel fasteners and tube. - High polish Ø25mm stainless steel.



SKU	STEPS	LENGTH EXTENDED	LENGTH RETRACTED
MA 036	3	920mm	710mm
MA 037	4	1180mm	710mm

FOLD AWAY - ALUMINIUM

Heavy duty anodised aluminium Ø25mm tubing.
Rubber - coated gunwale hooks with cushioned tips.
Hooks and fend off feet fold flat for compact storage.
Tough white moulded non-slip step.
Reinforced plastic fend off feet.

SKU	STEPS	LENGTH	WIDTH
MA 011	3	850mm	355mm
MA 012	4	1100mm	355mm

MA 012

200mm

HANDRAILS







Ø19mm HANDRAILS

HEIGHT - 67mm

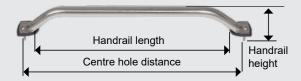
Ø22mm HANDRAILS

HEIGHT - 67mm

Ø25mm HANDRAILS

HEIGHT - 70mm






- Stainless steel tube.
- Marine grade nylon base.
 Mounting hardware included.

SKU	CENTRE HOLE DISTANCE	HANDRAIL LENGTH
MA 019-09	305mm	229mm
MA 019-12	383mm	305mm
MA 019-18	532mm	457mm
MA 019-24	684mm	610mm

SKU	CENTRE HOLE DISTANCE	HANDRAIL LENGTH
MA 022-09	305mm	229mm
MA 022-12	383mm	305mm
MA 022-18	532mm	457mm
MA 022-24	684mm	610mm

SKU CENTRE HOLE DISTANCE		HANDRAIL LENGTH	
MA 025-09	325mm	229mm	
MA 025-12	383mm	305mm	
MA 025-18	532mm	532mm 457mm	
MA 025-24	684mm 610mm		
MA 025-30	A 025-30 809mm 762mm		

TRAILER GUIDE POLES & STONE GUARDS





- 40mm x 40mm fully galvanized square tube
- Ø63mm PVC white protective tube with a Ø3.9mm wall thickness
- Galvanised parts & components
- Can be easily assembled
- No drilling required for assembly
- Available for both rectangular and I-beam trailer frames and a selection of pole heights to choose from
- Included in the kit are the white PVC guide poles for both left and right sides, as well as the full frames, mounting brackets and fasteners

Enhanced Visibility:

Designed to simplify the maneuvering of your boat onto the trailer, feature highly visible white PVC upright tubes. These tubes act as a visual aid, facilitating the alignment and centering of your vessel during retrieval, ensuring a smooth and efficient process.

Versatile Sizing:

What sets our trailer guide poles apart is their versatility - available in multiple sizes to accommodate a range of boat dimensions and trailer configurations.

This adaptability ensures a customized solution for various vessels, making them an ideal choice for boaters of all experience levels.

Adaptable to Trailer Styles:

Our trailer guide poles offer you the choice of two types of mounting kits, suitable for either rectangular tube trailer frames or I-beam style trailer frames.

Easy Installation:

Installation is a breeze with our straightforward installation guide, allowing you to spend less time setting up and more time enjoying your boating adventures.

Please note: when trailering your boat on public roads, please ensure the Trailer Guide Poles are not extended out past the width of the trailer's wheel arch and/or the width of the boat (whichever is widest) and ensure the PVC tubes are removed from the mounting frame.

The trailer guide pole kit includes both left and right-hand side trailer guide poles and mounting assembly.

TRAILER GUIDE POLES

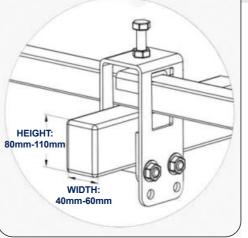




GUIDE POLES FOR **RECTANGULAR BEAM TRAILER**

Can fit beams up to: WIDTH: 40mm - 60mm HEIGHT: 80mm - 110mm GUIDE POLES FOR I BEAM TRAILER

Can fit any I beam





SKU	WIDTH	
MA 310-1A	I Beams Trailer Guide Poles 560mm (22")	
MA 310-1B	Rectangular-Beams Trailer Guide Poles 560mm (22")	
MA 310-2A	I-Beams Trailer Guide Poles 1000mm (40")	
MA 310-2B	Rectangular-Beams Trailer Guide Poles 1000mm (40")	
MA 310-3A	I-Beams Trailer Guide Poles 1520mm (60")	
MA 310-3B	Rectangular-Beams Trailer Guide Poles 1520mm (60")	
MA 310-4A	I-Beams Trailer Guide Poles 1875mm (75")	
MA 310-4B	Rectangular-Beams Trailer Guide Poles 1875mm (75")	

STONE GUARDS

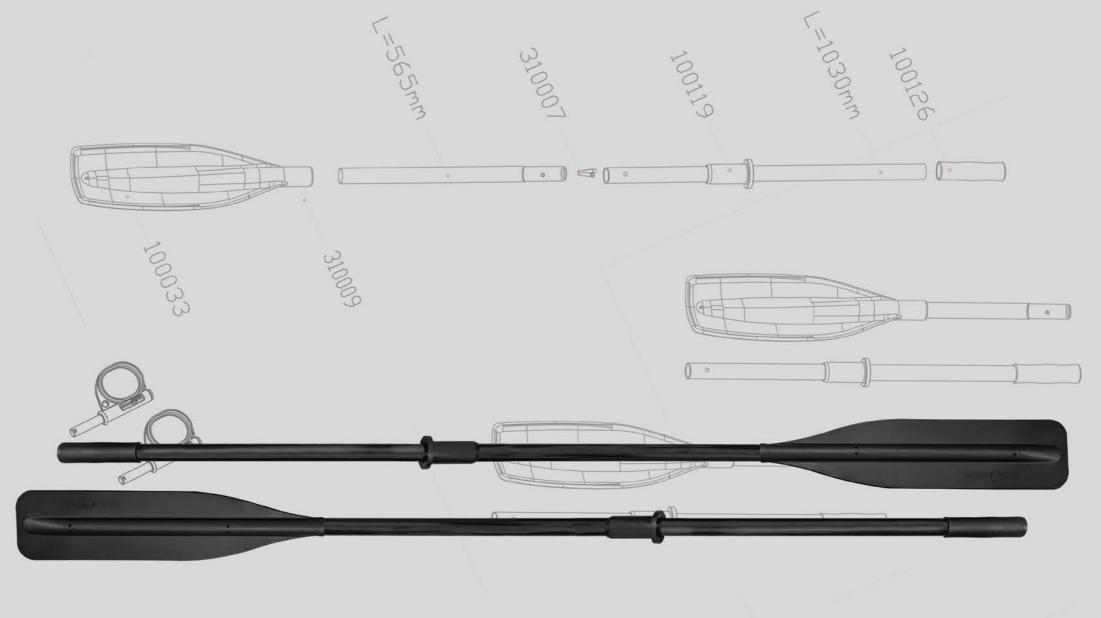


- Heavy duty PVC mesh with surround 10# marine grade zipper allows
- easy access to the hull while on the trailer. Adjustable Ø25mm stainless steel framework will fit the majority of popular trailers.
- Secured with 8 x stainless steel U-bolts.
- Quality webbing straps.
- A quick hose down is all that's necessary to be ready for the next road trip.
- Can be easily assembled, No drilling required.
- Mounting kit assembly fits both rectangular and I-beam trailer frames.
- The standard mounting pack will accommodate a maximum Ø125mm trailer beam height and Ø80mm beam width.

SKU WIDTH		HEIGHT	
MA 300A-1	1520mm	900mm	
MA 300A-2	1870mm	1000mm	



HOOKS / PADDLES & OARS





	Dual Houk Head	
MA 002	Boat hook fixed	1450mm
MA 003	Boat hook fixed	1800mm
MA 004	Boat hook telescopic	1180-2040mm
MA 005	Boat hook telescopic small	600-1050mm

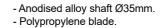


STEP2 -Lift

STEP3 -Lock



SKU	LENGTH
PA 125	1200mm
PA 150	1500mm



STEP1 -Twist



PADDLES & HOOKS

STANDARD PADDLE - With T- Handle



TELESCOPIC PADDLES



- Anodised alloy shaft Ø25mm. - Polypropylene blade.

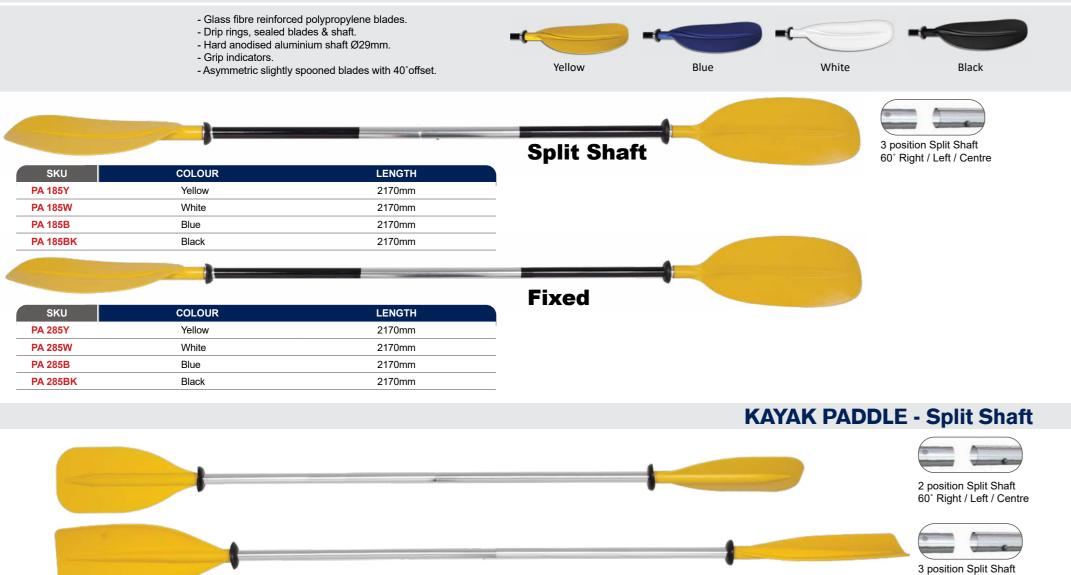
SKU	LENGTH
PA 121	1200mm

- Easy twist telescopic locking system. - Hard anodised alloy shaft. - Polypropylene blade.

SKU	DESCRIPTION	LENGTH
PA 110	T-Handle Black	575mm - 1200mm (3 part extended)
PA 111	Palm-Grip Black	695mm - 1200mm (2 part extended)
PA 112	T-Handle Orange	575mm - 1075mm (3 part extended)

KAYAK PADDLES

ASYMMETRIC KAYAK PADDLE



3 position Split Shaft 60° Right / Left / Centre

	SKU	COLOUR	LENGTH
- Anodised alloy shaft Ø25mm.	PA 170	Yellow	1800mm
- Drip rings.	PA 175	Yellow	2170mm

INFLATABLE BOAT OARS

ALUMINIUM OARS FOR INFLATABLE DINGHY - 2 Piece



Oar Sleeve

SKU	LENGTH
PA 100-1A	1360mm
PA 100-2A	1650mm


- Boat oars Ø35mm hard anodised aluminium tube.
- Blade width x length 165mm x 539mm.
- Engineer grade glass filled polypropylene blades.
- UV protected polypropylene grip handles and oar stops.
- Engineer grade nylon oar locks.
- Two piece design for convenient storage.
- Supplied in pairs with oar sleeve.



TELESCOPIC OARS FOR INFLATABLE DINGHY




ALUMINIUM OARS - 2 Piece



SKU	DESCRIPTION
PA 300	Oars Aluminium 2 piece with stop 1.80m

Two piece design for convenient storage.
Ø35mm x 1.2mm aluminium tube.
Anodised shafts & UV polypropylene blades.
Grip handle & oar stops.
Supplied in pairs.

ALUMINIUM OARS with OAR LOCKS - 2 Piece



ALUMINIUM OARS



With Oar Locks



01/11		
SKU	LENGTH	
PA 200-1A12	1650mm	
PA 200-2A12	1850mm	
PA 200-3A12	2000mm	
PA 200-4A12	2150mm	







	SKU	LENGTH
_	PA 200-1B	1650mm
	PA 200-2B	1850mm
	PA 200-3B	2000mm
\mathcal{I}	PA 200-4B	2150mm

- Oceansouth 2-piece aluminium split shaft design oars allow for convenient, simple storage.

- Supplied in pairs including oar locks or oar sleeves.

- Made of heavy duty nylon & stainless steel fittings.

- The Ø35mm aluminium tube gives durability & strength.

- The blades and handles are made from UV polypropylene for the best lightweight strength.

HEAVY DUTY OARS







____ ____

Oar Lock - 12mm (1/4")

Oar Stopper Only Available in Australia



Heavy Duty Blade

SKU	LENGTH
PA 400-1	1.52m
PA 400-2	1.65m
PA 400-3	1.80m
PA 400-4	1.95m
PA 400-5	2.10m
PA 400-6	2.25m

- Sold as a pair.


Rubberised hand grips and oar stops.
Robust and durable Ø41mm aluminium powder coated shaft.

- Heavy duty UV polypropylene scull blades.

HEAVY DUTY OARS - 2 PIECE



Our 2-piece aluminium oars allow for convenient, simple storage, without sacrificing durability.





Oar Lock - 12mm (1/4") **Oar Stopper** Only Available in Australia



SKU	LENGTH
PA 410-1	1.85m
PA 410-2	2.00m
PA 410-3	2.15m
PA 410-4	2.30m
PA 410-5	2.45m
PA 410-6	2.60m
PA 410-7	2.75m

- Two piece design for convenient storage.

- Sold as a pair.


- Rubberised hand grips and oar stops.

- Robust and durable.

- Ø41mm aluminium powder coated shaft.

- Heavy duty UV polypropylene scull blades.

OUTBOARD BACKING PLATE







Oc
pro
you
sch

SKU	LENGTH
100133	Outboard backing plate - 8mm
100134	Outboard backing plate - 15mm

Our outboard backing plates are made from solid, UV resistant polypropylene and are available in both 8mm and 15mm thickness.

- Solid UV resistant polypropylene backing plates for outboard motor mounting. - Smooth rounded outer edge and tapered shape for a clean professional finish. - Available in two thickness: 8mm & 15mm.

SIGNAL HORN

LARGE SIGNAL HORN

ceansouth's Acoustic Gas Horn uses ozone-friendly opellant. Signals up to 1500 meters. An important part of our craft's safety gear. Also widely used by sporting clubs, chools and industry. POPULAR INDUSTRIAL USAGE

Features

- Construction safety signal. - Fire signal. - Rail Signal.

MINI SIGNAL HORN

The Mini Signal Horn is the perfect companion for outdoor and sporting enthusiasts.

Features

- Small enough to fit into your briefcase bag or backpack.

- An essential item for night time workers, senior citizens,
- students or anyone concerned for their personal safety.

TRUMPET SAFETY FOG-HORN

- Manually operated: simply blow into the mouthpiece to produce a powerful safety blast up to 130dB.
- No fuel or batteries required: always ready for use in any situation.
- Great for sporting events: perfect for cheering,
- signalling and crowd control.
- Versatile safety alert: ideal as a personal safety device, alerting passers-by, other vessels, safety crews, evacuations and worksite personnel.
- Lightweight and compact: designed for portability and easy carrying with the included lanyard.
- High-visibility design: available in safety orange for maximum awareness.
- Available in two length sizes: choose the right fit for your needs

SKU	DESCRIPTION	LENGTH
10045	Trumpet Safety Fog Horn - Small	120mm
10046	Trumpet Safety Fog Horn - Large	175mm

SKU	DESCRIPTION	CAPACITY	SKU	DESCRIPTION	CAPACITY
10033	Horn and Can	380ml	10043	Horn and Can	380ml
10032	Spare Can	380ml	10042	Spare Can	380ml























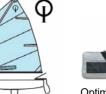
.





OPTIMIST





Optimist Blade Bag

SKU

SA42

SA43

SA44

SA45

SA46

SKU

SA11

SA12

SA13

SA14

COVER TYPE

Laser Travel Cover

Laser Hull Cover

Laser Rudder Cover

Laser Ruddler/Keel Bag

Laser Mast Cover

COVER TYPE

470 Deck Cover with Mast

470 Travel Cover

470 Hull Cover

470 Rudder Cover

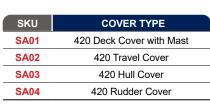
LASER







420







470





SAILING DINGHY COVERS

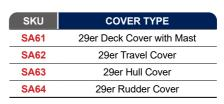




FINN

SKU	COVER TYPE
SA21	Finn Deck Cover with Mast
SA22	Finn Travel Cover
SA23	Finn Hull Cover
SA24	Finn Rudder Cover





COVER TYPE

Bic Travel Cover

Bic Hull Cover

Bic Rudder Cover

Bic Ruddler/Keel Bag

SKU

SA52

SA53

SA54

SA55



29ER



49ER

SKU	COVER TYPE	
SA71	49er Deck Cover with Mast	
SA72	49er Travel Cover	
SA73	49er Hull Cover	
SA74	49er Rudder Cover	





BIC



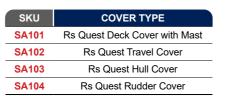




RS AERO

SKU	COVER TYPE
SA81	Rs Aero Deck Cover with Mast
SA82	Rs Aero Travel Cover
SA83	Rs Aero Hull Cover
SA84	Rs Aero Rudder Cover





RS QUEST







RS 100







RS 200







SAILING DINGHY COVERS

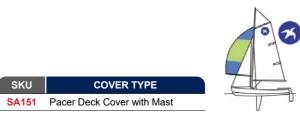


TASAR





PACER







OK DINGHY



CADET



COVER TYPE SKU SA171 Cadet Deck Cover with Mast



COVER TYPE SKU SA231 OK Dinghy Deck Cover with Mast

COVER TYPE

SKU





IMPULSE















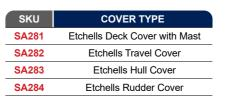


MINNOW





ETCHELLS







SAILING DINGHY COVERS

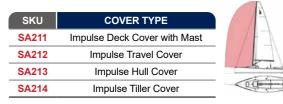




YNGLING

SKU	COVER TYPE
SA271	Yngling Deck Cover with Mast
SA272	Yngling Travel Cover
SA273	Yngling Hull Cover
SA274	Yngling Tiller Cover

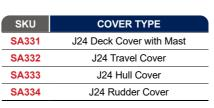














J24

SKU	COVER TYPE
SA471	2.4mR Cover with Mast
SA472	2.4mR Travel Cover
SA474	2.4mR Rudder Cover



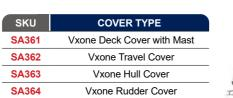




FLYING DUTCHMAN

SKU	COVER TYPE		
SA461	Flying Dutchman Deck Cover with Mast		
SA462	Flying Dutchman Travel Cover		
SA463	Flying Dutchman Hull Cover		
SA464	Flying Dutchman Rudder Cover		





SKU

SA181

SA182

SA183

SA184









WETA







SABRE





SAILING DINGHY COVERS





RS FEVA

SKU	COVER TYPE
A121	RS Feva Deck Cover with Mast
A122	RS Feva Travel Cover
A123	RS Feva Hull Cover
A124	RS Feva Rudder Cover



SKU	COVER TYPE
SA191	505 Deck Cover with Mast
SA192	505 Travel Cover
SA193	505 Hull Cover
SA194	505 Rudder Cover

COVER TYPE

SKU







EUROPE

SKU	COVER TYPE
A241	Europe Deck Cover with Mast
A242	Europe Travel Cover
A243	Europe Hull Cover
A244	Europe Rudder Cover





LASER BAHIA





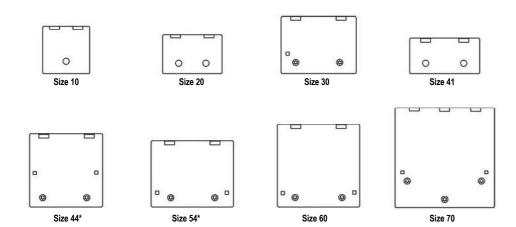
CUSTOM FLUSH HATCH COVERS FOR LEWMAR







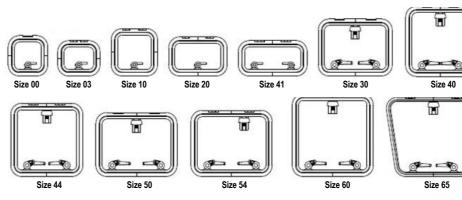




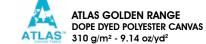
SKU	SIZES	WIDTH	LENGTH
MA 410-10	10	330mm	330mm
MA 410-20	20	417mm	272mm
MA 410-30	30	527mm	397mm
MA 410-41	41	491mm	246mm
MA 410-44	44	512mm	512mm
MA 410-54	54	577mm	462mm
MA 410-60	60	577mm	577mm
MA 410-70	70	697mm	697mm
COLOUR SKU REQU	RED WHEN ORDERING e.g	MA 410-10B	

134

CUSTOM LOW-MED PROFILE HATCH COVERS FOR LEWMAR









ROUND

D HALF ROUND

SKU	5	SIZE	WIDTH	LENGTH
MA 411-00	00	LOW	281mm	281mm
MA 411-03	03	LOW	301mm	246mm
MA 411-10	10	LOW	330mm	330mm
MA 411-20	20	LOW	417mm	272mm
MA 444 20	20	LOW	527mm	397mm
MA 411-30	30	MED	528mm	398mm
MA 411-40	40	LOW	491mm	491mm
WA 411-40	40	MED	492mm	492mm
MA 411-41	41	LOW	491mm	246mm
MA 411-44	44	LOW	512mm	512mm
WA 411-44	44	MED	513mm	513mm
MA 411-50	50 50	LOW	577mm	447mm
WIA 411-50	50	MED	578mm	448mm
MA 411-54	54	LOW	577mm	462mm
IVIA 411-54	54	MED	578mm	463mm
MA 411-60	60	LOW	577mm	577mm
IVIA 411-00	60	MED	578mm	578mm
MA 411-70	70	MED	698mm	698mm
MA 411-77	77	MED	770mm	770mm
COLOUR SKU REQ	UIRED WHEN OF	RDERING e.g MA 411	-00B	

TRAPEZOID HATCH COVER

SKU	SIZE	W MAX	W MIN	LENGTH
MA 412-65	65	675mm	560mm	560mm
MA 412-20		620mm	520mm	660mm
MA 412-30		700mm	560mm	580mm

COLOUR SKU REQUIRED WHEN ORDERING

D HALF HATCH COVER

SKU	SIZE	WIDTH	LENGTH
MA 413-51	51	588mm	448mm
MA 413-64	64	600mm	500mm

COLOUR SKU REQUIRED WHEN ORDER

ROUND HATCH COVER

SKU	SIZE	DIAMETER
MA 414-10		290mm
MA 414-18	18	490mm
MA 414-22	22	588mm

CUSTOM HIGH PROFILE HATCH COVERS FOR LEWMAR

Compatible with LEWMAR'S OCEAN HATCH RANGE

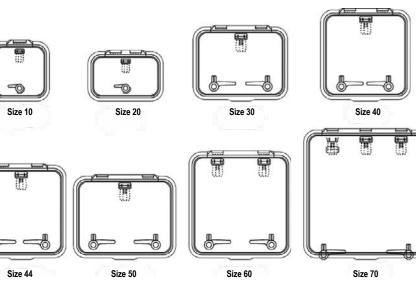












SKU	SIZE	WIDTH	LENGTH
MA 415-10	10	324mm	324mm
MA 415-20	20	411mm	266mm
MA 415-30	30	521mm	391mm
MA 415-40	40	485mm	485mm
MA 415-44	44	509mm	509mm
MA 415-50	50	574mm	444mm
MA 415-60	60	574mm	574mm
MA 415-70	70	694mm	694mm
COLOUR SKU REC	UIRED WHEN ORDER	ING e.g MA 415-10B	

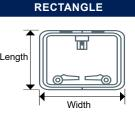


UNIVERSAL HATCH COVERS



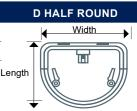






CODE	LENGTH	WIDTH	TRAPEZOID
MA 400 - 12	580mm	620-520mm	
MA 400 - 13	660mm	700-560mm	Length

CODE	LENGTH	WIDTH	D HALF ROUND
MA 400 - 14	450mm	580mm	Width
MA 400 - 15	500mm	600mm	
			Length



CODE DIAMETER ROUND MA 400 - 16 Ø300mm MA 400 - 17 Ø500mm MA 400 - 18 Ø600mm

DOPE DYED POLYESTER CANVAS 350g/m² - 10.4oz/yd²

ATLAS



Oceansouth's unique design allows the hatch cover to stay in place when the hatch is opened and remain firmly secured around the hatch when closed.

The hatch covers are manufactured with 100% dope dyed polyester ATLAS canvas *GOLDEN RANGE* fabric to ensure excellent protection and to extend the life of your hatch.

- Surround drawstring, sure - lock toggle.

- Breathable marine canvas reduces condensation build-up and provides excellent UV protection.
- Available for 5 hatch styles, multiple sizes.

WINCH COVERS

MEASUREMENT GUIDE

ANDERSON HARKEN			LEWMAR		
WINCH TYPE	SIZE	WINCH TYPE	SIZE	WINCH TYPE	SIZE
28 Electric ST Compact	3	B32.2C 2 Speed	1	24 Two Speed	1
28 Standard	1	B32.2STC 2 Speed	3	30 ST Ocean Two Speed	3
28 Standard ST	3	B40.2C 2 Speed	2	30 Two Speed	1
40 Electic ST Compact	4	B40.2STC 2 Speed	4	40 Electric ST	5
40 Standard	2	B40.2STEC Electric	6	40 ST Ocean Two Speed	4
40 Standard ST	4	B44.2STC 2 Speed	5	40 STOR Racing	4
46 Electric ST	7	B44.2STEC Electric	6	40 Two Speed	2
46 Electric ST Compact	6	B45.2STR Racing 2 Speed	5	44 Electric ST	6
46 Hydraulic ST	6	B46.2STC 2 Speed	6	44 Hyraulic ST	6
46 ST Stainless Steel	6	B46.2STEC Electric	7	44 ST Ocean Two Speed	5
46 Standard	2	B48.2STC 2 Speed	7	44 STOR Racing	5
46 Standard ST	6	B48.2STEC Electric	8	44 STOR Racing - High Speed	6
52 Electric ST	8	B48.2STR Racing 2/3 Speed	7	48 Electric ST	7
52 Electric ST Compact	8	B53.2ST 2 Speed 9 48 Hydraulic ST		48 Hydraulic ST	7
52 Hydraulic ST	8	353.2STC 2/3 Speed 8 48 ST Ocean T		48 ST Ocean Two Speed	6
52 ST Stainless Steel	7	B53.2STE Electric	9	48 STOR Racing	6
52 Standard ST	7	B53.2STH Hydraulic	B53.2STH Hydraulic 9		7
58 Electric STE	9	B53.2STR Racing 2 Speed	8	50 Electric ST	9
58 Electric STE Compact D	9	B56.2ST 2 Speed	9	50 Hydraulic ST	9
58 Electric STE Compact U	9	B56.2STE Electric	10	50 ST Ocean Two Speed	8
58 Hydraulic STH	9	B56.2STH Hyraulic	10	50 STOR Racing	8
58 ST Stainless Steel	9	B56.3ST 3 Speed	9	54 Electric ST	9
58 Standard ST	9			54 Hydraulic ST	9
62 Electric STE	9			54 ST Ocean Two Speed	8
62 Electric STE Compact D	9				8
62 Electric STE Compact U	9			58 Electric ST	10
62 Hydraulic STH	9			58 Hydraulic ST	10
62 ST Stainless Steel	9			58 ST Two Speed	9
62 Standard ST	9			58 STOR Racing	9
				62 STOR Racing	9
				64 Electric ST	10

64 Hydraulic ST

64 ST Two Speed





- Simple design allows for quick fitting on/off.

- 25mm elasticised waist hem secures cover firmly around winch.

- Double thickness stitched hem sits neatly around winch base.

- Excellent UV and weather protection.

- Available in grey and blue colours.



(Blue) B	(Grey)G

DOPE DYED POLYESTER CANVAS ATLAS 310 g/m² - 9.14 oz/yd²

SKU	SIZE	HEIGHT	BASE Ø	STANDARD
MA 401 - 1	1	130mm	130mm	
MA 401 - 2	2	145mm	140mm	
MA 401 - 3	3	160mm	145mm	
MA 401 - 4	4	180mm	150mm	
MA 401 - 5	5	200mm	170mm	
MA 401 - 6	6	215mm	190mm	
MA 401 - 7	7	230mm	200mm	
MA 401 - 8	8	250mm	205mm	■ Base Ø
MA 401 - 9	9	280mm	270mm	
MA 401 - 10	10	315mm	290mm	





HATCH MOSQUITO NET



Companioway

- Effectively keeps mosquitoes, insects and other pests out while allowing fresh air to circulate through your yacht hatch.

- Made from high-quality, lightweight mesh that is resistant to tearing and ensures long-lasting performance.
- Features a lead-lined hem for a secure fit around the hatch cover,
- ensuring hassle-free setup and removal.
- Folds easily for convenient storage, making it perfect for on-board use.



Mosquito Nets

SKU	DESCRIPTION	WIDTH	LENGTH
MA 416-1G	Hatch Mosquito Net	360mm (14")	360mm (14")
MA 416-2G	Hatch Mosquito Net	430mm (17")	300mm (12")
MA 416-3G	Hatch Mosquito Net	530mm (21")	530mm (21")
MA 416-4G	Hatch Mosquito Net	620mm (24")	620mm (24")
MA 416-5G	Hatch Mosquito Net	720mm (28")	720mm (28")
MA 417-1G	Boat Companioway Mosqui	to Net	
MA 418-1BK	Mosquito Net	230mm (9")	490mm (19")
MA 418-2BK	Mosquito Net	300mm (12")	700mm (27")
MA 418-3BK	Mosquito Net	350mm (14")	350mm (14")
MA 418-4BK	Mosquito Net	600mm (24")	600mm (24")
MA 418-5BK	Mosquito Net	800mm (32")	800mm (32")

COCKPIT TABLE COVERS






- The inclusion of a shock cord in the hem guarantees a secure and snug fit, preventing the cover from slipping or shifting during adverse weather conditions.
- The breathable marine canvas used in these covers not only defends against UV exposure but also minimizes condensation buildup, maintaining a dry and comfortable environment in your boat's cockpit.
- Designed to uphold the integrity and aesthetics of your cockpit table, these covers are a reliable solution for ensuring a pristine and well-protected boat interior.

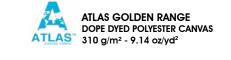
LENGTH

SKU	LENGTH	WIDTH	HEIGHT
MA 405 - 1	950mm	300mm	650mm
MA 405 - 2	1050mm	400mm	650mm
MA 405 - 3	1200mm	350mm	650mm
MA 405 - 4	1250mm	450mm	700mm
MA 405 - 5	1350mm	500mm	700mm
MA 405 - 6	1450mm	550mm	700mm
MA 405 - 7	1550mm	550mm	700mm

140

WHEEL COVERS







- The Oceansouth yacht ateering wheel covers are the ultimate protection for your boat's steering wheel.

- Provide excellent protection against the elements, keeping your steering wheel safe from UV damage and environmental wear and tear.

- The combination of velcro and zipper fastening ensures a snug and secure fit, preventing the cover from slipping or coming loose during harsh weather conditions.

- The breathable marine canvas used in these covers not only safeguards against UV rays but also reduces condensation build-up, maintaining a dry and comfortable environment in your boat's cockpit.

- These covers are designed to keep your steering wheel looking and performing like new, ensuring that you can navigate your yacht with ease and confidence on every voyage.

SKU	DIAMETER	
MA 403 - 1	Ø610mm (24")	
MA 403 - 2	Ø812mm (32")	
MA 403 - 3	Ø915mm (36")	
MA 403 - 4	Ø1015mm (39")	
MA 403 - 5	Ø1115mm (43")	
MA 403 - 6	Ø1215mm (48")	
MA 403 - 7	Ø1315mm (51")	
MA 403 - 8	Ø1415mm (55")	
MA 403 - 9	Ø1515mm (59")	
MA 403 - 10	Ø1615mm (62")	
MA 403 - 11	Ø1715mm (67")	

COLOUR SKU REQUIRED WHEN ORDERING e.g MA 403-1B

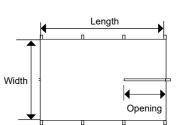
SAILBOAT AWNING



Oceansouth Sailboat Awnings are designed to fit a variety of sailboats. Manufactured with ATLAS 280g/m2 polyester canvas that has a colour fastness to light, grade 6-7 to provide durable, secure protection from the sun.

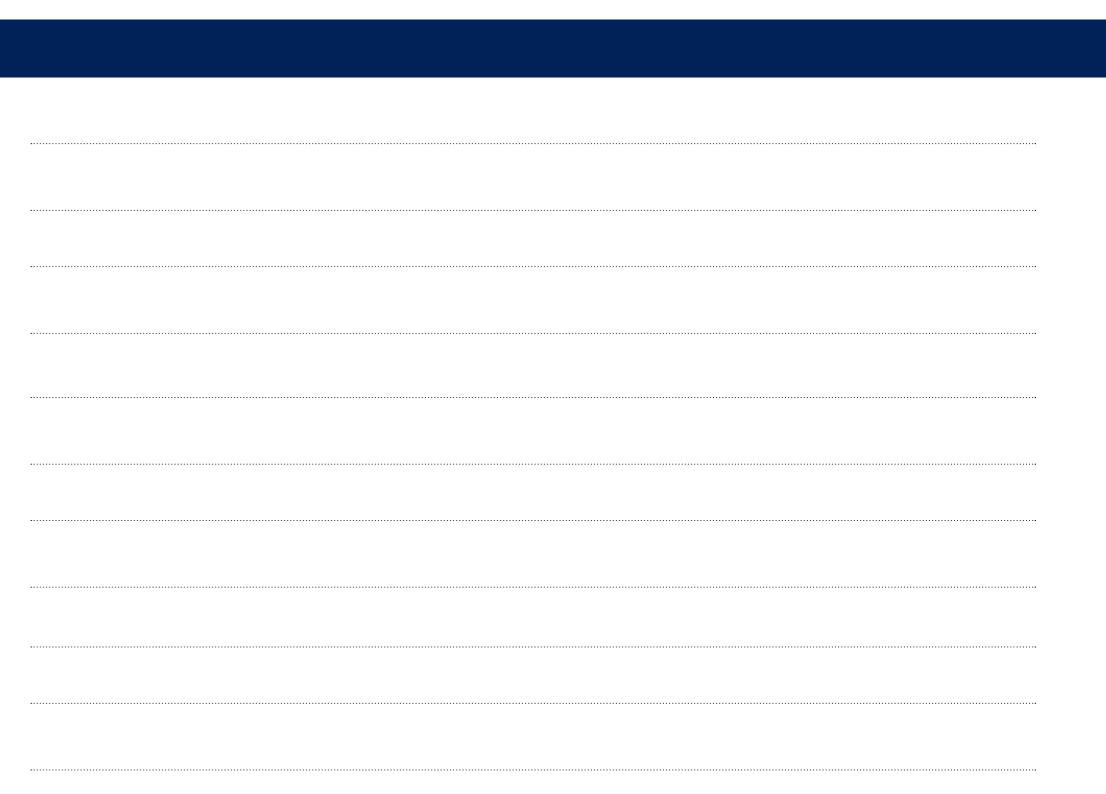
Easily installed across boom.
Velcro & buckled rear central opening to allow for topping lift.
Secured with tie downs to mast, back stay and rails.

- Tie downs included.



DOPE DYED POLYESTER CANVAS 280 g/m² - 8.2oz/yd²

	SKU	WIDTH	LENGTH	OPENING	
▶	MA 402 - 1	2500mm	2400m	850mm	
	MA 402 - 2	3000mm	3200m	1200mm	
9	MA 402 - 3	3600mm	4200m	1200mm	



OCEANSOUTH AUSTRALIA

1-3 Urban Street, Braeside, Victoria 3195, Tel: +61 3 9580 0015 Fax: +61 3 9580 7844 sales@oceansouth.com.au

OCEANSOUTH NEW ZEALAND

60 Hillside Road, Wairau Valley, Auckland 0627, Tel: +64 9 5513054 Fax: +64 9 5513053 sales@oceansouth.co.nz

OCEANSOUTH USA

3081 W Mcnab Road Pompano Beach, Florida 33069 Tel: +1 954 575 8444 Fax: +1 954 575 8899 sales@oceansouth.us

OCEANSOUTH EUROPE GmbH

Zeppelinstraße 9 28844 Weyhe, Germany Tel: +49-(0)4404-20 900 30 sales@oceansouth.de

OCEANSOUTH JIANGSU CO. LTD.

Creative Industrial Park, Taixing, Jiangsu China

OCEANSOUTH CHINA CO. LTD.

938 Nanfeng Road, Fengcheng, Fengxian, Shanghai 201411 Tel: +86 21 5752 2291 Fax: +86 21 5752 1753 info@oceansouth.com



